TEMATIK

Global Equity

May, 2024

FUND'S DESCRIPTION



(\$)

Global Equity Fund with an investment scope on companies with an ESG (Environmental, Social and Governance) standard, as well as long-term thematic global trends in activities such as: Automation, Cibersecurity, Cloud Computing, etc.

WHY INVEST IN OUR FUND?

1. Global Equity Fund with an active management strategy.

2. The Fund's focus is on ETFs based on two principles: sustainability and thematic

growth, across different disruptive thematic global trends.

3. These thematic investment strategies have gained traction by providing solutions to future global challenges.

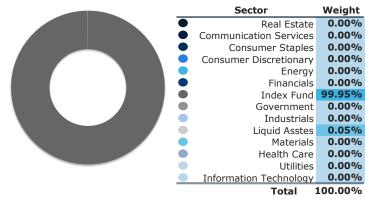
ACTINVER FUNDS

AU	THEFT												
ի 🕄 Ո	LOCAL	EQUIT	1					GL	OBAL EQUITY TEMATIK JPMRVUS TEMATIK DIGITAL ROBOTIK ECOFUND SALUD				
LOCAL EQUITY LOCAL NEARSHORING			GLOBAL					ТЕМАТІК					
	ACTIVAR ACTICRE	ΜΑΥΑ	ACTIED	ACTI500	ACTIRVT	ESFERA	ACTGLCS	OPORT1	JPMRVUS	TEMATIK	DIGITAL	ROBOTIK	ECOFUND SALUD
	 Active Manageme 	ent 🕂				 Active 	Management						

TOP 10 HOLDINGS¹

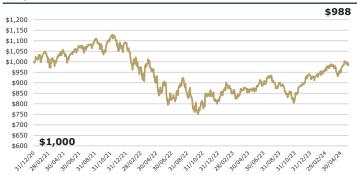
ID Price Vendor	Issuer	Sector	Weight
1ISP_KRMA_*	Global X Conscious Comp	Funds	32.29%
1ISP_SPY_*	SPDR S&P 500 ETF Trust	Funds	25.94%
1ISP_ESGD_*	iShares Trust iShares E	Funds	13.41%
1ISP_SDG_*	iShares Trust iShares M	Funds	7.71%
1ISP_CGW_*	Invesco S&P Global Wate	Funds	4.45%
1ISP_ESGE_*	iShares Inc iShares ESG	Funds	4.36%
1ISP_BOTZ_*	Global X Robotics & Art	Funds	3.66%
1ISP_BUG_*	Global X Cybersecurity	Funds	3.33%
1ISP_CTEC_*	Global X CleanTech ETF	Funds	2.58%
1ISP_RNRG_*	Global X Funds Global X	Funds	2.24%
		Total	99.95%

SECTOR BREAKDOWN¹

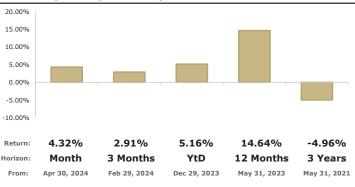


-"Liquid Assets" includes 1-day government repo and/or deposit accounts in MXN, USD and/or EUR.

GROWTH OF HYPOTHETICAL \$1,000.00 USD²



CURRENT RETURNS AS OF MAY 31, 2024; IN USD, ABSOLUTE³



CALENDAR RETURNS; IN USD, ABSOLUTE³

Share Class B	Jan	Feb	Mar	Apr	May	Jun	Jul	Aug	Sep	Oct	Nov	Dec	YEAR
2024	-1.30%	3.53%	2.88%	-4.11%	4.32%								5.16%
2023	7.69%	-3.10%	2.50%	0.18%	-1.07%	5.05%	3.24%	-3.91%	-5.33%	-3.89%	8.99%	5.49%	15.56%
2022	-7.54%	-3.11%	1.70%	-9.15%	-0.61%	-8.61%	8.13%	-4.29%	-10.10%	6.45%	6.25%	-5.49%	-25.21%
2021	-0.24%	-0.07%	0.88%	3.52%	-0.12%	2.64%	0.04%	2.99%	-5.08%	6.17%	-3.77%	1.98%	8.74%

Call Center (CAT) +52 55-1103-6699 Before investing please:

Where to buy:

- Online Banking (e-Actinver)
- Online Broker (Bursanet)

For more information, please visit: https://www.actinver.com/fondos https://www.actinver.com/tematik

Actinver

All data based on holdings as of May 31, 2024. The chart reflects a hypothetical \$1,000 USD investment (management and local taxes deducted, assumes reinvestment of dividends, coupons and/or capital gains calculated) calculated as of May 31, 2024. Equity Funds' absolute returns in USD (management and local taxes deducted according to the share class) as of May 31, 2024. Investment return and principal value of an investment will fluctuate so that an investor's shares, when sold or redeem, may be worth more or less than the original cost.

Investment return and principal value of an investment will fluctuate so that an investor's shares, when sold or redeem, may be Past performance and does not guarantee future results. Performance could be positive or negative. The Funds are regulated by Comisión Nacional Bancaria y de Valores (CNBV), local regulator for investment funds.

Acostúmbrate a ganar más®

Asset

Management

Actinver

Asset Management

Global Equity

KEY INFORMATION		
Share Class	В	(267.5 mp)
ID Price Vendor	52_TEI	MATIK_B
ISIN	MX52T	E0F0017
Term	Long-T	erm
Rating	N/A	
Investor	Individual Taxable	, Legal Entity, Non-
Buy	Every busi	iness day
Sell	Daily	
Settlement Date	48 hrs.	
AUM's (mp)	282.4	8

Actinver Brokerage Firm/Bank

Consider the investment objectives, risks, charges and expenses of

the fund or annuity and its investment options. Contact Actinver for a free prospectus and, if available, summary prospectus containing this information. Read it carefully.