TEMATIK

Global Equity

FUND'S DESCRIPTION

April, 2024



Global Equity Fund with an investment scope on companies with an ESG (Environmental, Social and Governance) standard, as well as long-term thematic global trends in activities such as: Automation, Cibersecurity, Cloud Computing, etc.

WHY INVEST IN OUR FUND?



- 1. Global Equity Fund with an active management strategy.
- 2. The Fund's focus is on ETFs based on two principles: sustainability and thematic growth, across different disruptive thematic global trends.
- 3. These thematic investment strategies have gained traction by providing solutions to future global challenges.

Asset Actinver Management **Global Equity KEY INFORMATION** (264.3 mp) **Share Class** 52_TEMATIK_B **ID Price Vendor** MX52TE0F0017 **ISIN** Long-Term Term Rating N/A Individual, Legal Entity, Non Investor Taxable Every business day Buy Sell Daily **Settlement Date** 48 hrs. 278.79 AUM's (mp)

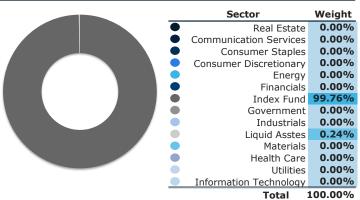
ACTINVER FUNDS

| 29) | | LOCAL | EQUITY | , | GLOBAL EQUITY | | | | | | | | | | |
|-----|---------------------|-------------------|---------------|----------|-------------------|---------|--------|---------|--------|---------|---------|---------|---------|-------|--|
| CZ) | | LOCAL NEARSHORING | | | G GLOBAL | | | | | TEMATIK | | | | | |
| | ACTIVAR | ACTICRE | MAYA | ACTIED | ACTI500 | ACTIRVT | ESFERA | ACTGLCS | OPORT1 | TEMATIK | DIGITAL | ROBOTIK | ECOFUND | SALUD | |
| | Active Management + | | | | Active Management | | | | | | | | | | |

TOP 10 HOLDINGS¹

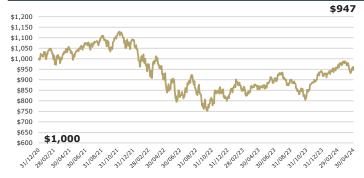
ID Price Vendor Issuer Sector Weight 1ISP KRMA 3 Global X Conscious Comp... 34.34% Funds 1ISP_SPY_* SPDR S&P 500 ETF Trust Funds 25.05% 1ISP ESGD * iShares Trust iShares E... Funds 12.93% 1ISP_SDG_* 7.54% iShares Trust iShares M... Funds 1ISP_ESGE_* iShares Inc iShares ESG... 4.34% **Funds** 1ISP CGW * Invesco S&P Global Wate... 4.30% **Funds** 1ISP_BOTZ_* Global X Robotics & Art... 3.60% Funds 1ISP_BUG_* Global X Cybersecurity ... Funds 3.37% Global X CleanTech ETF 1ISP_CTEC * 2.29% Funds 1ISP_RNRG_ Global X Funds Global X Funds 2.00% Total 99.76%

SECTOR BREAKDOWN¹

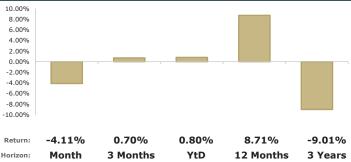


-"Liquid Assets" includes 1-day government repo and/or deposit accounts in MXN, USD and/or EUR.

GROWTH OF HYPOTHETICAL \$1,000.00 USD²



CURRENT RETURNS AS OF APR 30, 2024; IN USD, ABSOLUTE³



Dec 29, 2023

CALENDAR RETURNS; IN USD, ABSOLUTE³

| Share Class B | Jan | Feb | Mar | Apr | May | Jun | Jul | Aug | Sep | Oct | Nov | Dec | YEAR |
|------------------|--------|--------|-------|--------|--------|--------|-------|--------|---------|--------|--------|--------|---------|
| 2024 | -1.30% | 3.53% | 2.88% | -4.11% | | | | | | | | | 0.80% |
| 2023 | 7.69% | -3.10% | 2.50% | 0.18% | -1.07% | 5.05% | 3.24% | -3.91% | -5.33% | -3.89% | 8.99% | 5.49% | 15.56% |
| 2022 | -7.54% | -3.11% | 1.70% | -9.15% | -0.61% | -8.61% | 8.13% | -4.29% | -10.10% | 6.45% | 6.25% | -5.49% | -25.21% |
| 2021 | -0.24% | -0.07% | 0.88% | 3.52% | -0.12% | 2.64% | 0.04% | 2.99% | -5.08% | 6.17% | -3.77% | 1.98% | 8.74% |

From:

Actinver

Asset Management

Acostúmbrate a ganar más® For more information, please visit: https://www.actinver.com/fondos https://www.actinver.com/tematik

Call Center (CAT) +52 55-1103-6699

Mar 27, 2024

Where to buy:

- Online Banking (e-Actinver)
- Online Broker (Bursanet) • Actinver Brokerage Firm/Bank
- Before investing please:

Jan 30, 2024

Consider the investment objectives, risks, charges and expenses of the fund or annuity and its investment options. Contact Actinver for a free prospectus and, if available, summary prospectus containing this information. Read it carefully.

Apr 28, 2023

Apr 30, 2021

All data based on holdings as of Apr 30, 2024.
The chart reflects a hypothetical \$1,000 USD investment (management and local taxes deducted, assumes reinvestment of dividends, coupons and/or capital gains calculated) calculated as of Apr 30, 2024.
Equity Funds' absolute returns in USD (management and local taxes deducted according to the share class) as of Apr 30, 2024.
Investment return and principal value of an investment will fluctuate so that an investor's shares, when sold or redeem, may be worth more or less than the original cost.

Investment return and principal value of an investment will fluctuate so that an investor's shares, when sold or redeem, may be past performance and does not guarantee future results. Performance could be positive or negative. The Funds are regulated by Comisión Nacional Bancaria y de Valores (CNBV), local regulator for investment funds.