TEMATIK

Global Equity

June, 2024

FUND'S DESCRIPTION



(\$)

Global Equity Fund with an investment scope on companies with an ESG (Environmental, Social and Governance) standard, as well as long-term thematic

global trends in activities such as: Automation, Cibersecurity, Cloud Computing, etc.

FUND KEY ASPECTS

1. Global Equity Fund with an active management strategy.

2. The Fund's focus is on ETFs based on two principles: sustainability and thematic

growth, across different disruptive thematic global trends.

3. These thematic investment strategies have gained traction by providing solutions to future global challenges.

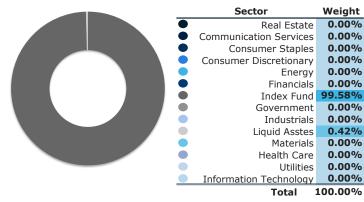
ACTINVER FUNDS

AU	THEFT												
հ 🕲 մ	ി LOCAL EQUITY				GLOBAL EQUITY								
S.	LOCAL	NEA	RSHORING			GLC	BAL				т	EMATIK	
	ACTIVAR ACTICRE	MAYA	ACTIED	ACT1500	ACTIRVT	ESFERA	ACTGLCS	OPORT1	JPMRVUS	TEMATIK	DIGITAL	ROBOTIK	ECOFUND SALUD
	Active Manageme	ent 🕂				 Active 	Management						

TOP 10 HOLDINGS¹

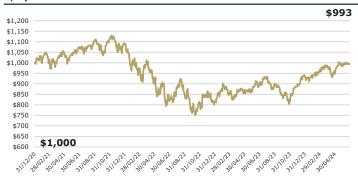
ID Price Vendor	Issuer	Sector	Weight
1ISP_KRMA_*	Global X Conscious Comp	Funds	31.47%
1ISP_SPY_*	SPDR S&P 500 ETF Trust	Funds	27.43%
1ISP_ESGD_*	iShares Trust iShares E	Funds	12.65%
1ISP_SDG_*	iShares Trust iShares M	Funds	7.47%
1ISP_ESGE_*	iShares Inc iShares ESG	Funds	4.57%
1ISP_CGW_*	Invesco S&P Global Wate	Funds	4.39%
1ISP_BOTZ_*	Global X Robotics & Art	Funds	3.76%
1ISP_BUG_*	Global X Cybersecurity	Funds	3.59%
1ISP_RNRG_*	Global X Funds Global X	Funds	2.12%
1ISP_CTEC_*	Global X CleanTech ETF	Funds	2.12%
		Total	99.58%

SECTOR BREAKDOWN¹



-"Liquid Assets" includes 1-day government repo and/or deposit accounts in MXN, USD and/or EUR.

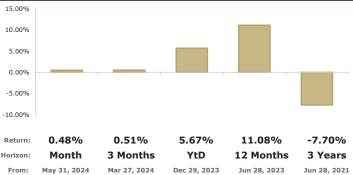
GROWTH OF HYPOTHETICAL \$1,000.00 USD²



JUN 28, 2024; IN USD, ABSOLUTE³

information. Read it carefully.

CURRENT RETURNS AS OF



Consider the investment objectives, risks, charges and expenses of

the fund or annuity and its investment options. Contact Actinver for a

free prospectus and, if available, summary prospectus containing this

CALENDAR RETURNS; IN USD, ABSOLUTE³

Share Class B	Jan	Feb	Mar	Apr	May	Jun	Jul	Aug	Sep	Oct	Nov	Dec	YEAR
2024	-1.30%	3.53%	2.88%	-4.11%	4.32%	0.48%							5.67%
2023	7.69%	-3.10%	2.50%	0.18%	-1.07%	5.05%	3.24%	-3.91%	-5.33%	-3.89%	8.99%	5.49%	15.56%
2022	-7.54%	-3.11%	1.70%	-9.15%	-0.61%	-8.61%	8.13%	-4.29%	-10.10%	6.45%	6.25%	-5.49%	-25.21%
2021	-0.24%	-0.07%	0.88%	3.52%	-0.12%	2.64%	0.04%	2.99%	-5.08%	6.17%	-3.77%	1.98%	8.74%

Call Center (CAT) +52 55-1103-6699 Before investing please:

Where to buy:

- Online Banking (e-Actinver)
- Online Broker (Bursanet)

Actinver Brokerage Firm/Bank

For more information, please visit: https://www.actinver.com/fondos https://www.actinver.com/tematik

Actinver

All data based on holdings as of Jun 28, 2024. The chart reflects a hypothetical \$1,000 USD investment (management and local taxes deducted, assumes reinvestment of dividends, coupons and/or capital gains calculated) calculated as of Jun 28, 2024. Equity Funds' absolute returns in USD (management and local taxes deducted according to the share class) as of Jun 28, 2024. Investment return and principal value of an investment will fluctuate so that an investor's shares, when sold or redeem, may be worth more or less than the original cost.

Investment return and principal value of an investment will fluctuate so that an investor's shares, when sold or redeem, may be Past performance and does not guarantee future results. Performance could be positive or negative. The Funds are regulated by Comisión Nacional Bancaria y de Valores (CNBV), local regulator for investment funds.

Acostúmbrate a ganar más®

Asset

Management

Actinver

Global Equity

KEY INFORMATION							
Share Class	В	(279.8 mp)					
ID Price Vendor	52_TE	52_TEMATIK_B					
ISIN	MX52	ΓE0F0017					
Term	Long-	Term					
Rating	N/A						
Investor	Individua Taxable	I, Legal Entity, Non-					
Buy	Every bus	siness day					
Sell	Daily						
Settlement Date	24 hrs						
AUM's (mp)	295.5	7					