TEMATIK

Global Equity

August, 2024



Global Equity Fund with an investment scope on companies with an ESG (Environmental, Social and Governance) standard, as well as long-term thematic global trends in activities such as: Automation, Cibersecurity, Cloud Computing, etc.

FUND KEY ASPECTS

FUND'S DESCRIPTION



- 1. Global Equity Fund with an active management strategy.
- 2. The Fund's focus is on ETFs based on two principles: sustainability and thematic growth, across different disruptive thematic global trends.
- 3. These thematic investment strategies have gained traction by providing solutions to future global challenges.

Actinve	Asset Management					
Global Equity						
KEY INFORMATION	1					
Share Class	B (287.0 mp)					
ID Price Vendor	52_TEMATIK_B					
ISIN	MX52TE0F0017					
Term	Long-Term					
Rating	N/A					
Investor	Individual, Legal Entity, Non- Taxable					
Buy	Every business day					
Sell	Daily					
Settlement Date	24 hrs.					
AUM's (mp)	304.47					

ACTINVER FUNDS

GLOBAL EQUITY LOCAL EQUITY NEARSHORING **GLOBAL** ACTIVAR ACTICRE MAYA ACTIED ACTISOO ACTIRVT ESFERA ACTGLCS OPORT1 JPMRVUS TEMATIK DIGITAL ROBOTIK ECOFUND SALUD

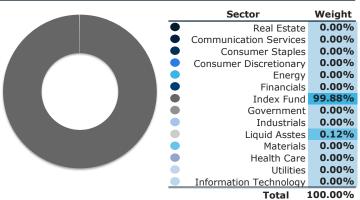
Active Management +

Active Management

TOP 10 HOLDINGS¹

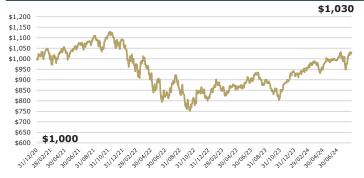
ID Price Vendor	Issuer	Sector	Weight		
1ISP_SPY_*	SPDR S&P 500 ETF Trust	Funds	29.64%		
1ISP_KRMA_*	Global X Conscious Comp	Funds	28.55%		
1ISP_ESGD_*	iShares Trust iShares E	Funds	12.11%		
1ISP_SDG_*	iShares Trust iShares M	Funds	8.35%		
1ISP_ESGE_*	iShares Inc iShares ESG	Funds	4.88%		
1ISP_BOTZ_*	Global X Robotics & Art	Funds	4.01%		
1ISP_CGW_*	Invesco S&P Global Wate	Funds	3.92%		
1ISP_BUG_*	Global X Cybersecurity	Funds	3.91%		
1ISP_RNRG_*	Global X Funds Global X	Funds	2.34%		
1ISP_CTEC_*	Global X CleanTech ETF	Funds	2.17%		
		Total	99.88%		

SECTOR BREAKDOWN¹

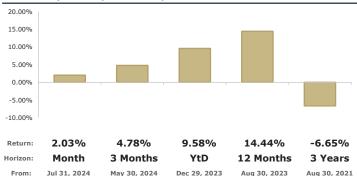


-"Liquid Assets" includes 1-day government repo and/or deposit accounts in MXN, USD and/or EUR.

GROWTH OF HYPOTHETICAL \$1,000.00 USD²



CURRENT RETURNS AS OF AUG 30, 2024; IN USD, ABSOLUTE³



CALENDAR RETURNS; IN USD, ABSOLUTE³

Share Class B	Jan	Feb	Mar	Apr	May	Jun	Jul	Aug	Sep	Oct	Nov	Dec	YEAR
2024	-1.30%	3.53%	2.88%	-4.11%	4.32%	0.48%	1.65%	2.03%					9.58%
2023	7.69%	-3.10%	2.50%	0.18%	-1.07%	5.05%	3.24%	-3.91%	-5.33%	-3.89%	8.99%	5.49%	15.56%
2022	-7.54%	-3.11%	1.70%	-9.15%	-0.61%	-8.61%	8.13%	-4.29%	-10.10%	6.45%	6.25%	-5.49%	-25.21%
2021	-0.24%	-0.07%	0.88%	3.52%	-0.12%	2.64%	0.04%	2.99%	-5.08%	6.17%	-3.77%	1.98%	8.74%



Asset Management

Acostúmbrate a ganar más® For more information, please visit: https://www.actinver.com/fondos https://www.actinver.com/tematik

Call Center (CAT) +52 55-1103-6699

Where to buy:

- Online Banking (e-Actinver)
- Online Broker (Bursanet) • Actinver Brokerage Firm/Bank
- Before investing please:

Consider the investment objectives, risks, charges and expenses of the fund or annuity and its investment options. Contact Actinver for a free prospectus and, if available, summary prospectus containing this information. Read it carefully.

All data based on holdings as of Aug 30, 2024.
The chart reflects a hypothetical \$1,000 USD investment (management and local taxes deducted, assumes reinvestment of dividends, coupons and/or capital gains calculated) calculated as of Aug 30, 2024.
Equity Funds' absolute returns in USD (management and local taxes deducted according to the share class) as of Aug 30, 2024.
Investment return and principal value of an investment will fluctuate so that an investor's shares, when sold or redeem, may be worth more or less than the original cost.

Investment return and principal value of an investment will fluctuate so that an investor's shares, when sold or redeem, may be Past performance and does not guarantee future results. Performance could be positive or negative. The Funds are regulated by Comisión Nacional Bancaria y de Valores (CNBV), local regulator for investment funds.