ROBOTIK

Global Equity

FUND'S DESCRIPTION

May, 2024



Global Equity Fund with an investment strategy based on companies with a focus on Industrial Automation, Autonomous Cars, Healthcare and Technology Enablers. To execute this strategy the fund is co-advised by AXA Investment Managers.

WHY INVEST IN OUR FUND?

- 1. Active Managed Equity fund co-advice by AXA Investment Managers.
- 2. Fund's strategy based on companies related: Industrial Automation, Autonomous Cars, Healthcare and Technology Enablers.



3. Portfolio composition of aproximately 40-60 companies, in which investment manager has: a high conviction in expected future returns, consider to have a relevant impact on ivestment theme and are operational feasible at lowest possible

Actinve	r Asset Management										
Discretionary											
KEY INFORMATION											
Share Class	B (1,113.1 mp)										
ID Price Vendor	52_ROBOTIK_B										
ISIN	MX52RO060098										
Term	Long-Term										
Rating	N/A										
Investor	Individual, Legal Entity, Non- Taxable										
Buy	Every business day										
Sell	Daily										
Settlement Date	48 hrs.										
AUM's (mp)	1,242.28										

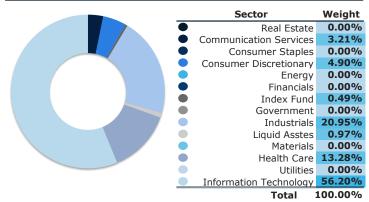
ACTINVER FUNDS

GLOBAL EQUITY LOCAL EQUITY NEARSHORING **GLOBAL TEMATIK** ACTIVAR ACTICRE MAYA ACTIED ACTISOO ACTIRVT ESFERA ACTGLCS OPORT1 JPMRVUS TEMATIK DIGITAL ROBOTIK ECOFUND SALUD Active Management

TOP 10 HOLDINGS¹

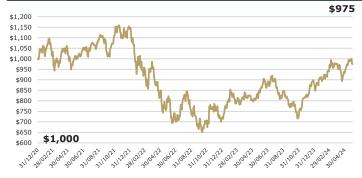
ID Price Vendor Issuer Sector Weight 1ASP NVDA * NVIDIA Corp Informati... 7.50% 1ASP_ISRG_* Intuitive Surgical Inc Health Ca... 5.00% Consumer ... 1ASP AMZN * Amazon.com Inc 4.46% 1ASP_KEY_N 3.91% Kevence Corp Informati... 1ASP_DXCM_* Dexcom Inc Health Ca... 3.74% 1ASP_CDNS_* 1ASP_TSM_N Cadence Design Systems ... Informati... 3.64% **TSMC** Informati... 3.30% 1ASP_GOOG_* Alphabet Inc Communica... 3.21% 3.13% 1ASP_AMD_* Advanced Micro Devices ... Informati... 1ASP_SU_N Schneider Electric SE Industria... 3.06% Total 40.96%

SECTOR BREAKDOWN¹

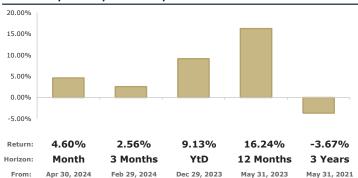


-"Liquid Assets" includes 1-day government repo and/or deposit accounts in MXN, USD and/or EUR.

GROWTH OF HYPOTHETICAL \$1,000.00 USD²



CURRENT RETURNS AS OF MAY 31, 2024; IN USD, ABSOLUTE³



CALENDAR RETURNS; IN USD, ABSOLUTE³

Share Class B	Jan	Feb	Mar	Apr	May	Jun	Jul	Aug	Sep	Oct	Nov	Dec	YEAR
2024	0.01%	6.39%	2.71%	-4.54%	4.60%								9.13%
2023	12.52%	-1.30%	5.62%	-4.14%	4.03%	6.21%	1.24%	-6.32%	-6.98%	-7.93%	13.62%	8.68%	24.60%
2022	-13.62%	-3.22%	0.31%	-14.62%	-1.49%	-12.28%	14.46%	-7.24%	-11.19%	5.46%	10.32%	-7.40%	-37.15%
2021	1.18%	0.10%	-1.75%	2.35%	-0.63%	3.18%	1.95%	2.30%	-5.02%	6.43%	-0.06%	3.68%	14.08%



Asset Management

Acostúmbrate a ganar más® For more information, please visit. https://www.actinver.com/fondos https://www.actinver.com/robotik

Call Center (CAT) +52 55-1103-6699

Where to buy:

- Online Banking (e-Actinver)
- Online Broker (Bursanet) • Actinver Brokerage Firm/Bank
- Before investing please:

Consider the investment objectives, risks, charges and expenses of the fund or annuity and its investment options. Contact Actinver for a free prospectus and, if available, summary prospectus containing this information. Read it carefully.

All data based on holdings as of May 31, 2024.
The chart reflects a hypothetical \$1,000 USD investment (management and local taxes deducted, assumes reinvestment of dividends, coupons and/or capital gains calculated) calculated as of May 31, 2024.
Equity Funds' absolute returns in USD (management and local taxes deducted according to the share class) as of May 31, 2024.
Evestment return and principal value of an investment will fluctuate so that an investor's shares, when sold or redeem, may be worth more or less than the original cost.

Investment return and principal value of an investment will fluctuate so that an investor's shares, when sold or redeem, may be past performance and does not guarantee future results. Performance could be positive or negative. The Funds are regulated by Comisión Nacional Bancaria y de Valores (CNBV), local regulator for investment funds.