ROBOTIK

Global Equity

FUND'S DESCRIPTION

March, 2024



Global Equity Fund with an investment strategy based on companies with a focus on Industrial Automation, Autonomous Cars, Healthcare and Technology Enablers. To execute this strategy the fund is co-advised by AXA Investment Managers.

WHY INVEST IN OUR FUND?

- 1. Active Managed Equity fund co-advice by AXA Investment Managers.
- 2. Fund's strategy based on companies related: Industrial Automation, Autonomous Cars, Healthcare and Technology Enablers.



3. Portfolio composition of aproximately 40-60 companies, in which investment manager has: a high conviction in expected future returns, consider to have a relevant impact on ivestment theme and are operational feasible at lowest possible

Actinver Management **Discretionary KEY INFORMATION** (1,094.3 mp) **Share Class ID Price Vendor** 52 ROBOTIK B MX52RO060098 **ISIN** Term Long-Term Rating N/A Individual, Legal Entity, Non Investor Taxable Every business day Buy Sell Daily **Settlement Date** 48 hrs. 1,223.95 AUM's (mp)

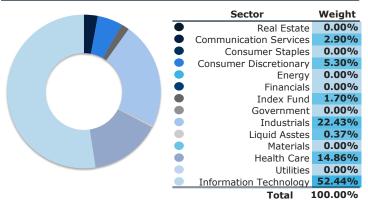
ACTINVER FUNDS

9)	LOCAL EQUITY				GLOBAL EQUITY										
2		LOCAL NEARSHORING			GLOBAL					TEMATIK					
	ACTIVAR	ACTICRE	MAYA	ACTIED	ACTI500	ACTIRVT	ESFERA	ACTGLCS	OPORT1	TEMATIK	DIGITAL	ROBOTIK ECOFUND	SALUD		
		tive Managemen	+ + 1	•			tive Manageme	ent	+						

TOP 10 HOLDINGS¹

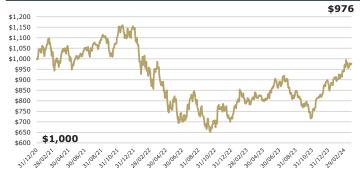
ID Price Vendor	Issuer	Sector	Weight
1ASP_NVDA_*	NVIDIA Corp	Informati	6.11%
1ASP_ISRG_*	Intuitive Surgical Inc	Health Ca	5.14%
1ASP_AMZN_*	Amazon.com Inc	Consumer	4.62%
1ASP_CDNS_*	Cadence Design Systems	Informati	3.75%
1ASP_DXCM_*	Dexcom Inc	Health Ca	3.64%
1ASP_KEY_N	Keyence Corp	Informati	3.62%
1ASP_SIE_N	Siemens AG	Industria	3.59%
1ASP_AMD_*	Advanced Micro Devices	Informati	3.04%
1ASP_SU_N	Schneider Electric SE	Industria	2.99%
1ASP_GOOG_*	Alphabet Inc	Communica	2.90%
		Total	39.39%

SECTOR BREAKDOWN¹

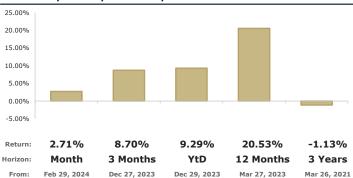


-"Liquid Assets" includes 1-day government repo and/or deposit accounts in MXN, USD and/or EUR.

GROWTH OF HYPOTHETICAL \$1,000.00 USD²



CURRENT RETURNS AS OF MAR 27, 2024; IN USD, ABSOLUTE³



CALENDAR RETURNS; IN USD, ABSOLUTE³

Share Class B	Jan	Feb	Mar	Apr	May	Jun	Jul	Aug	Sep	Oct	Nov	Dec	YEAR
2024	0.01%	6.39%	2.71%										9.29%
2023	12.52%	-1.30%	5.62%	-4.14%	4.03%	6.21%	1.24%	-6.32%	-6.98%	-7.93%	13.62%	8.68%	24.60%
2022	-13.62%	-3.22%	0.31%	-14.62%	-1.49%	-12.28%	14.46%	-7.24%	-11.19%	5.46%	10.32%	-7.40%	-37.15%
2021	1.18%	0.10%	-1.75%	2.35%	-0.63%	3.18%	1.95%	2.30%	-5.02%	6.43%	-0.06%	3.68%	14.08%



Asset Management

Acostúmbrate a ganar más® For more information, please visit: https://www.actinver.com/fondos https://www.actinver.com/robotik

Call Center (CAT) +52 55-1103-6699

Where to buy:

- Online Banking (e-Actinver)
- Online Broker (Bursanet) • Actinver Brokerage Firm/Bank
- Before investing please:

Consider the investment objectives, risks, charges and expenses of the fund or annuity and its investment options. Contact Actinver for a free prospectus and, if available, summary prospectus containing this information. Read it carefully.

All data based on holdings as of Mar 27, 2024.
The chart reflects a hypothetical \$1,000 USD investment (management and local taxes deducted, assumes reinvestment of dividends, coupons and/or capital gains calculated) calculated as of Mar 27, 2024.
Equity Funds' absolute returns in USD (management and local taxes deducted according to the share class) as of Mar 27, 2024.
Investment return and principal value of an investment will fluctuate so that an investor's shares, when sold or redeem, may be worth more or less than the original cost.

Investment return and principal value of an investment will fluctuate so that an investor's shares, when sold or redeem, may be Past performance and does not guarantee future results. Performance could be positive or negative. The Funds are regulated by Comisión Nacional Bancaria y de Valores (CNBV), local regulator for investment funds.