ROBOTIK

Global Equity

August, 2024



Global Equity Fund with an investment strategy based on companies with a focus on Industrial Automation, Autonomous Cars, Healthcare and Technology Enablers. To execute this strategy the fund is co-advised by AXA Investment Managers.

FUND KEY ASPECTS

FUND'S DESCRIPTION

- 1. Active Managed Equity fund co-advice by AXA Investment Managers.
- 2. Fund's strategy based on companies related: Industrial Automation, Autonomous Cars, Healthcare and Technology Enablers.



3. Portfolio composition of aproximately 40-60 companies, in which investment manager has: a high conviction in expected future returns, consider to have a relevant impact on ivestment theme and are operational feasible at lowest possible

Actinve	Asset Management					
Discretionary						
KEY INFORMATION	I					
Share Class	B (1,191.0 mp)					
ID Price Vendor	52_ROBOTIK_B					
ISIN	MX52RO060098					
Term	Long-Term					
Rating	N/A					
Investor	Individual, Legal Entity, Non- Taxable					
Buy	Every business day					
Sell	Daily					
Settlement Date	24 hrs.					
AUM's (mp)	1,339.73					

ACTINVER FUNDS

LOCAL EQUITY GLOBAL EQUITY NEARSHORING **GLOBAL TEMATIK** ACTIVAR ACTICRE MAYA ACTIED ACTISOO ACTIRVT ESFERA ACTGLCS OPORT1 JPMRVUS TEMATIK DIGITAL ROBOTIK ECOFUND SALUD

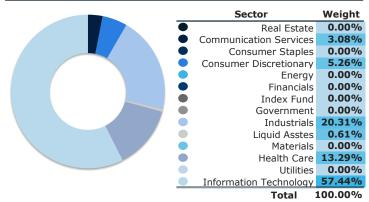
Active Management

TOP 10 HOLDINGS¹

Active Management +

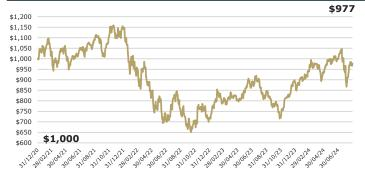
ID Price Vendor	Issuer	Sector	Weight		
1ASP_NVDA_*	NVIDIA Corp	Informati	7.25%		
1ASP_ISRG_*	Intuitive Surgical Inc	Health Ca	5.29%		
1ASP_AMZN_*	Amazon.com Inc	Consumer	4.88%		
1ASP_KEY_N	Keyence Corp	Informati	3.93%		
1ASP_CDNS_*	Cadence Design Systems	Informati	3.24%		
1ASP_TSM_N	TSMC	Informati	3.23%		
1ASP_AMD_*	Advanced Micro Devices	Informati	3.10%		
1ASP_GOOG_*	Alphabet Inc	Communica	3.08%		
1ASP_SU_N	Schneider Electric SE	Industria	3.00%		
1ASP_TMO_*	Thermo Fisher Scientifi	Health Ca	2.85%		
		Total	39.86%		

SECTOR BREAKDOWN¹

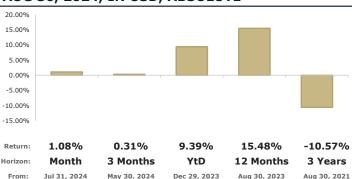


-"Liquid Assets" includes 1-day government repo and/or deposit accounts in MXN, USD and/or EUR.

GROWTH OF HYPOTHETICAL \$1,000.00 USD²



CURRENT RETURNS AS OF AUG 30, 2024; IN USD, ABSOLUTE³



CALENDAR RETURNS; IN USD, ABSOLUTE³

			,										
Share Class B	Jan	Feb	Mar	Apr	May	Jun	Jul	Aug	Sep	Oct	Nov	Dec	YEAR
2024	0.01%	6.39%	2.71%	-4.54%	4.60%	2.62%	-3.36%	1.08%					9.39%
2023	12.52%	-1.30%	5.62%	-4.14%	4.03%	6.21%	1.24%	-6.32%	-6.98%	-7.93%	13.62%	8.68%	24.60%
2022	-13.62%	-3.22%	0.31%	-14.62%	-1.49%	-12.28%	14.46%	-7.24%	-11.19%	5.46%	10.32%	-7.40%	-37.15%
2021	1.18%	0.10%	-1.75%	2.35%	-0.63%	3.18%	1.95%	2.30%	-5.02%	6.43%	-0.06%	3.68%	14.08%

Actinver

Asset Management

Acostúmbrate a ganar más® For more information, please visit: https://www.actinver.com/fondos https://www.actinver.com/robotik

Call Center (CAT) +52 55-1103-6699

Where to buy:

- Online Banking (e-Actinver)
- Online Broker (Bursanet) • Actinver Brokerage Firm/Bank
- Before investing please:

Consider the investment objectives, risks, charges and expenses of the fund or annuity and its investment options. Contact Actinver for a free prospectus and, if available, summary prospectus containing this information. Read it carefully.

All data based on holdings as of Aug 30, 2024.
The chart reflects a hypothetical \$1,000 USD investment (management and local taxes deducted, assumes reinvestment of dividends, coupons and/or capital gains calculated) calculated as of Aug 30, 2024.
Equity Funds' absolute returns in USD (management and local taxes deducted according to the share class) as of Aug 30, 2024.
Investment return and principal value of an investment will fluctuate so that an investor's shares, when sold or redeem, may be worth more or less than the original cost.

Investment return and principal value of an investment will fluctuate so that an investor's shares, when sold or redeem, may be Past performance and does not guarantee future results. Performance could be positive or negative. The Funds are regulated by Comisión Nacional Bancaria y de Valores (CNBV), local regulator for investment funds.