ORION

Local Fixed Income

February, 2025



Fixed Income Fund, managed on discretionary basis by investing in different expiration date bonds (mainly bonos M), to take advantage of local rates opportunities.

FUND KEY ASPECTS

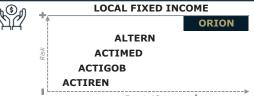
FUND'S DESCRIPTION

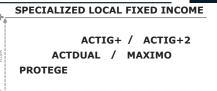


- 1. The Fund objective is capital growth in the long-term (at least 6 months)
- 2. Active management that seeks to benefit from the bonos M market opportunities, in light of falling rates.
- 3. 3-4 years duration with high sensitivity to interest rates changes.

Asset Actinver Management **Discretionary KEY INFORMATION** (279.9 mp) **Share Class ID Price Vendor** 51_ORION_B MX51OR0000H5 **ISIN** Long-Term Term Rating AAA/4 HR Individual, Legal Entity, Non Investor Taxable Every business day Buy Daily Sell **Settlement Date** 48 hrs. 2,092.60 AUM's (mp)

ACTINVER FUNDS

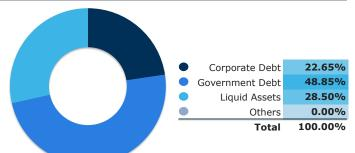




Current interest rate sensitivity

lacksquare		
Low	Medium	High

ASSET CLASS BREAKDOWN¹





^{-&}quot;Liquid Assets" includes 1-day government repo and/or deposit accounts in MXN, USD and/or EUR.

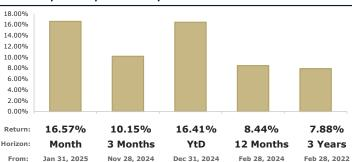
GROWTH OF HYPOTHETICAL \$1,000.00 MXN²



CURRENCY BREAKDOWN¹



CURRENT RETURNS AS OF FEB 28, 2025; IN MXN, ANNUALIZED³



CALENDAR RETURNS: IN MXN, ANNUALIZED3

CALLINDAR RETORNS, 114 PAN, ANNOALIZED Min. 12M: -3.56%(Apr-2024); Max. 12M: 16.57%(Feb-2025)													
Share Class B	Jan	Feb	Mar	Apr	May	Jun	Jul	Aug	Sep	Oct	Nov	Dec	YEAR
2025	16.28%	16.57%											16.41%
2024	9.16%	9.28%	9.65%	-3.56%	14.46%	4.16%	9.82%	10.73%	11.49%	-0.77%	16.11%	-1.52%	7.29%
2023	8.27%	-2.59%	17.19%	9.06%	10.16%	9.14%	8.43%	7.72%	7.43%	9.65%	14.65%	11.49%	9.26%
2022	1.11%	1.65%	2.61%	-1.60%	8.02%	2.21%	12.53%	-0.47%	-0.13%	7.58%	12.41%	12.40%	4.75%

Actinver

Asset Management

Acostúmbrate a ganar más® For more information, please visit: https://www.actinver.com/fondos https://actinver.com/otros-fondos

Call Center (CAT) +52 55-1103-6699

Where to buy:

- Online Banking (e-Actinver)
- Online Broker (Bursanet) • Actinver Brokerage Firm/Bank
- Before investing please:

Consider the investment objectives, risks, charges and expenses of the fund or annuity and its investment options. Contact Actinver for a free prospectus and, if available, summary prospectus containing this information. Read it carefully.

1. All data based on holdings as of Feb 28, 2025.
2. The chart reflects a hypothetical \$1,000 MXNI investment (management and local taxes deducted, assumes reinvestment of dividends, coupons and/or capital gains calculated) calculated as of Feb 28, 2025.
3. Fixed Income Funds' annualized returns in MXNI (management and local taxes deducted according to the share class) as of Feb 28, 2025.
3. Fixed Income Funds' annualized returns in MXNI (management and local taxes deducted according to the share class) as of Feb 28, 2025.
3. Fixed Income Funds' annualized returns in MXNI (management and local taxes deducted according to the share class) as of Feb 28, 2025.
3. Fixed Income Funds' annualized returns in MXNI (management and local taxes deducted according to the share class) as of Feb 28, 2025.
3. Fixed Income Funds' annualized returns in MXNI (management and local taxes deducted, assumes reinvestment of dividends, coupons and/or capital gains calculated) calculated as of Feb 28, 2025.
3. Fixed Income Funds' annualized returns in MXNI (management and local taxes deducted, assumes reinvestment of dividends, coupons and/or capital gains calculated) calculated as of Feb 28, 2025.
3. Fixed Income Funds' annualized returns in MXNI (management and local taxes deducted, assumes reinvestment of dividends, coupons and/or capital gains calculated) calculated as of Feb 28, 2025.
3. Fixed Income Funds and MXNI (management and local taxes deducted, assumes reinvestment of dividends, coupons and/or capital gains calculated) calculated as of Feb 28, 2025.
3. Fixed Income Funds and MXNI (management and local taxes deducted, assumes reinvestment of dividends, coupons and/or capital gains calculated) calculated as of Feb 28, 2025.
3. Fixed Income Funds and MXNI (management and local taxes deducted, assumes reinvestment of dividends, coupons and/or capital gains calculated) calculated as of Feb 28, 2025.
3. Fixed Income Funds and MXNI (management and local taxes deducted, assumes reinvestment of dividends, coupons and/or capital gai