OPORT1

Global Equity

Actinver

Discretionary

Asset Management

FUND'S DESCRIPTION



(\$)

Active Managed Fund with a broad investment scope across local and foreign capital markets.

The Fund's flexible regime allows for investing in local and foreign debt, as well as equities.

WHY INVEST IN OUR FUND?

1. Fund's main focus is in US stocks and to a lesser extent Mexican stocks.

2. Tactical view may include oportunistic investing in different asset classes depending on current market conditions.

3. The Fund's investment strategy seeks to outperform main US market equity indexes in the long run.

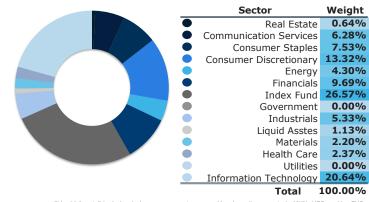
ACTINVER FUNDS

	THVER I ONDS													
∿ூர	LOCAL	LOCAL EQUITY				GLOBAL EQUITY								
SP SP	LOCAL	NEAF	RSHORING			GLC	BAL				т	EMATIK		
	ACTIVAR ACTICRE	MAYA	ACTIED	ACT1500	ACTIRVT	ESFERA	ACTGLCS	OPORT1	JPMRVUS	TEMATIK	DIGITAL	ROBOTIK	ECOFUND SALUD	
	Active Manageme	ent 🕂				 Active 	Management							

TOP 10 HOLDINGS¹

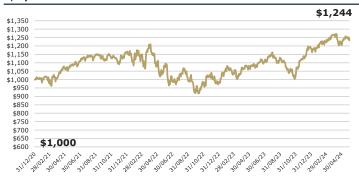
ID Price Vendor	Issuer	Sector	Weight
1ISP_BIL_*	SPDR Bloomberg 1-3 Mont	Funds	6.26%
1ASP_AMZN_*	Amazon.com Inc	Consumer	6.23%
1ASP_NVDA_*	NVIDIA Corp	Informati	5.05%
52_ACTIED_FF2	Fondo Inmobiliario Acti	Funds	4.31%
52_MAYA_FF	Fondo Maya SA de CV SIR	Funds	4.29%
1ASP_JPM_*	JPMorgan Chase & Co	Financial	4.26%
1ASP_V_*	Visa Inc	Informati	3.98%
1ASP_MSFT_*	Microsoft Corp	Informati	3.84%
1ASP_STZ_*	Constellation Brands In	Consumer	3.66%
1ASP_META_*	Meta Platforms Inc	Communica	3.44%
		Total	45.34%

SECTOR BREAKDOWN¹



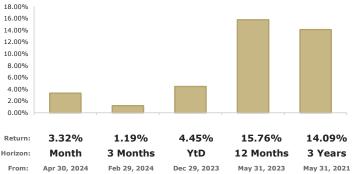
-"Liquid Assets" includes 1-day government repo and/or deposit accounts in MXN, USD and/or EUR.

GROWTH OF HYPOTHETICAL \$1,000.00 USD²



MAY 31, 2024; IN USD, ABSOLUTE³

CURRENT RETURNS AS OF



CALENDAR RETURNS: IN USD. ABSOLUTE³

CALLIN			, <u> </u>										
Share Class B	Jan	Feb	Mar	Apr	Мау	Jun	Jul	Aug	Sep	Oct	Nov	Dec	YEAR
2024	-0.05%	3.27%	3.18%	-5.07%	3.32%								4.45%
2023	8.34%	-2.79%	3.76%	1.07%	-0.65%	3.75%	4.26%	-3.63%	-5.00%	-4.10%	10.86%	5.28%	21.61%
2022	-1.62%	0.07%	3.38%	-9.18%	-0.07%	-8.27%	4.60%	-3.90%	-7.32%	6.91%	5.61%	-5.77%	-16.02%
2021	-1.85%	-0.24%	3.04%	5.41%	2.50%	1.95%	2.05%	1.35%	-2.81%	1.36%	-2.92%	6.06%	16.59%

Call Center (CAT) +52 55-1103-6699 Before investing please:

Where to buy:

• Online Banking (e-Actinver)

Online Broker (Bursanet)

Actinver Brokerage Firm/Bank

For more information, please visit: https://www.actinver.com/fondos https://www.actinver.com/oport1

Actinver

Consider the investment objectives, risks, charges and expenses of the fund or annuity and its investment options. Contact Actinver for a free prospectus and, if available, summary prospectus containing this information. Read it carefully.

Asset

Management

All data based on holdings as of May 31, 2024. The chart reflects a hypothetical \$1,000 USD investment (management and local taxes deducted, assumes reinvestment of dividends, coupons and/or capital gains calculated) calculated as of May 31, 2024. The chart reflects a hypothetical \$1,000 USD investment (management and local taxes deducted, assumes reinvestment of dividends, coupons and/or capital gains calculated) calculated as of May 31, 2024. The chart reflects and hypothetical states deducted according to the share class) as of May 31, 2024. Investment return and principal value of an investment will fluctuate so that an investor's shares, when sold or redeem, may be worth more or less than the original cost.

Investment return and principal value of an investment will fluctuate so that an investor's shares, when sold or redeem, may be Past performance and does not guarantee future results. Performance could be positive or negative. The Funds are regulated by Comisión Nacional Bancaria y de Valores (CNBV), local regulator for investment funds.

Acostúmbrate a ganar más®

May, 2024

KEY INFORMATION		
Share Class	В	(912.3 mp)
ID Price Vendor	52_OPC	DRT1_B
ISIN	MX520	P080015
Term	Long-Te	erm
Rating	N/A	
Investor	Individual, Taxable	Legal Entity, Non-
Buy	Every busir	ness day
Sell	Daily	
Settlement Date	48 hrs.	
AUM's (mp)	946.30	