OPORT1

Global Equity

FUND'S DESCRIPTION

April, 2024



Active Managed Fund with a broad investment scope across local and foreign capital markets.

The Fund's flexible regime allows for investing in local and foreign debt, as well as equities.

WHY INVEST IN OUR FUND?



- 1. Fund's main focus is in US stocks and to a lesser extent Mexican stocks.
- 2. Tactical view may include oportunistic investing in different asset classes depending on current market conditions.
- 3. The Fund's investment strategy seeks to outperform main US market equity indexes in the long run.

Asset Actinver Management **Discretionary KEY INFORMATION** (915.1 mp) **Share Class ID Price Vendor** 52 OPORT1 B MX52OP080015 **ISIN** Long-Term Term Rating N/A Individual, Legal Entity, Non Investor Taxable Every business day Buy Sell Daily **Settlement Date** 48 hrs. 949.23 AUM's (mp)

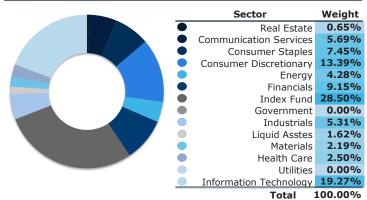
ACTINVER FUNDS

) ሐ	LOCAL EQUITY				GLOBAL EQUITY										
27		LOCAL NEARSHORING			GLOBAL					TEMATIK					
	ACTIVAR	ACTICRE	MAYA	ACTIED	ACTI500	ACTIRVT	ESFERA	ACTGLCS	OPORT1	TEMATIK	DIGITAL	ROBOTIK ECOF	JND SALUD		
	= Ac	tive Management	+ ,	•			tive Manageme	ent	+	•					

TOP 10 HOLDINGS¹

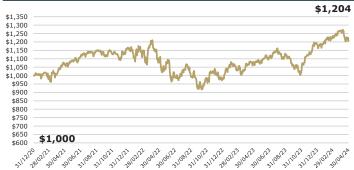
ID Price Vendor Issuer Sector Weight 1ISP_BIL * SPDR Bloomberg 1-3 Mont... Funds 7.01% 1ASP_AMZN_* Amazon.com Inc Consumer ... 6.21% 52 MAYA FF Fondo Maya SA de CV SIR... Funds 4.16% 52 ACTIED FF2 4.09% Fondo Inmobiliario Acti... Funds 1ASP_JPM_* JPMorgan Chase & Co Financial... 4.08% 1ASP_V_* 3.87% Visa Inc Informati... 1ASP_STZ_* Constellation Brands In... 3.66% Consumer ... Informati... 1ASP_NVDA_* **NVIDIA Corp** 3.65% 1ASP_META_* Meta Platforms Inc. Communica... 3.28% 1ISP_JQUA_* JPMorgan US Quality Fac. Funds 3.17% Total 43.18%

SECTOR BREAKDOWN¹

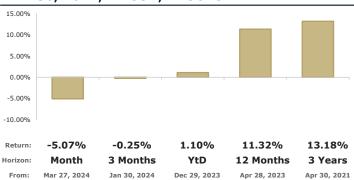


-"Liquid Assets" includes 1-day government repo and/or deposit accounts in MXN, USD and/or EUR.

GROWTH OF HYPOTHETICAL \$1,000.00 USD²



CURRENT RETURNS AS OF APR 30, 2024; IN USD, ABSOLUTE³



CALENDAR RETURNS; IN USD, ABSOLUTE³

Share Class B	Jan	Feb	Mar	Apr	May	Jun	Jul	Aug	Sep	Oct	Nov	Dec	YEAR
2024	-0.05%	3.27%	3.18%	-5.07%									1.10%
2023	8.34%	-2.79%	3.76%	1.07%	-0.65%	3.75%	4.26%	-3.63%	-5.00%	-4.10%	10.86%	5.28%	21.61%
2022	-1.62%	0.07%	3.38%	-9.18%	-0.07%	-8.27%	4.60%	-3.90%	-7.32%	6.91%	5.61%	-5.77%	-16.02%
2021	-1.85%	-0.24%	3.04%	5.41%	2.50%	1.95%	2.05%	1.35%	-2.81%	1.36%	-2.92%	6.06%	16.59%

Actinver

Asset Management

Acostúmbrate a ganar más® For more information, please visit: https://www.actinver.com/fondos https://www.actinver.com/oport1

Call Center (CAT) +52 55-1103-6699

Where to buy:

- Online Banking (e-Actinver)
- Online Broker (Bursanet) • Actinver Brokerage Firm/Bank
- Before investing please:

Consider the investment objectives, risks, charges and expenses of the fund or annuity and its investment options. Contact Actinver for a free prospectus and, if available, summary prospectus containing this information. Read it carefully.

All data based on holdings as of Apr 30, 2024.
The chart reflects a hypothetical \$1,000 USD investment (management and local taxes deducted, assumes reinvestment of dividends, coupons and/or capital gains calculated) calculated as of Apr 30, 2024.
Equity Funds' absolute returns in USD (management and local taxes deducted according to the share class) as of Apr 30, 2024.
Investment return and principal value of an investment will fluctuate so that an investor's shares, when sold or redeem, may be worth more or less than the original cost.

Investment return and principal value of an investment will fluctuate so that an investor's shares, when sold or redeem, may be Past performance and does not guarantee future results. Performance could be positive or negative. The Funds are regulated by Comisión Nacional Bancaria y de Valores (CNBV), local regulator for investment funds.