ESFERA

Global Equity

June, 2024



Global Equity Fund, actively managed which seeks to outperform the MSCI World Index in the long term.

FUND KEY ASPECTS

FUND'S DESCRIPTION



- 1. Active Managed Global Equity Fund.
- 2. Investment strategy is based on stock selection of companies with high performance standards globally.
- 3. Stock selection takes into consideration some or all of ESG (Environmental, Social and Governance) Standards.

Asset Actinver Management **Global Equity KEY INFORMATION** (390.5 mp) **Share Class ID Price Vendor** 52 ESFERA B MX52ES020093 **ISIN** Long-Term Term Rating N/A Individual, Legal Entity, Non Investor Taxable Every business day Buy Sell Daily **Settlement Date** 24 hrs. AUM's (mp) 427.66

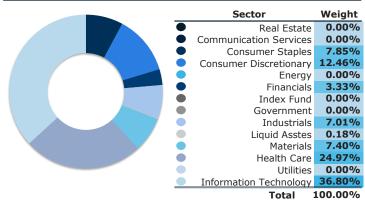
ACTINVER FUNDS

GLOBAL EQUITY LOCAL EQUITY **GLOBAL** NEARSHORING ACTIVAR ACTICRE MAYA ACTIED ACTISOO ACTIRVT ESFERA ACTGLCS OPORT1 JPMRVUS TEMATIK DIGITAL ROBOTIK ECOFUND SALUD Active Management +

TOP 10 HOLDINGS¹

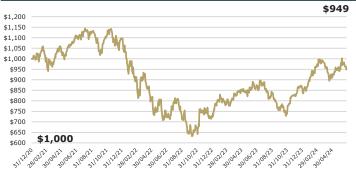
ID Price Vendor Issuer Sector Weight 1ASP NVDA * Informati... NVIDIA Corp 10.62% 1ASP_MSFT_* Microsoft Corp Informati... 6.39% 1ASP ASML N ASML Holding NV Informati... 6.01% 1ASP_RACE_N Ferrari NV Consumer ... 5.01% 1ASP_LIN1_N Linde PLC Materials 5.01% 1ASP_ACOF_N Atlas Copco AB Industria... 4.31% 1ASP_OR_N L'Oreal SA Consumer ... 3.96% 1ASP_MA_* Mastercard Inc Informati... 3.88% 1ASP_MONC_N Moncler SpA 3.70% Consumer ... 1ASP_CSL_N CSL Ltd Health Ca... 3.51% Total 52.40%

SECTOR BREAKDOWN¹

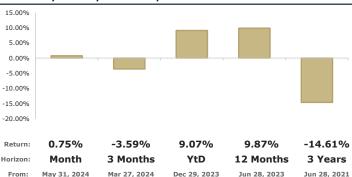


-"Liquid Assets" includes 1-day government repo and/or deposit accounts in MXN, USD and/or EUR.

GROWTH OF HYPOTHETICAL \$1,000.00 USD²



CURRENT RETURNS AS OF JUN 28, 2024; IN USD, ABSOLUTE³



CALENDAR RETURNS; IN USD, ABSOLUTE³

			,										
Share Class B	Jan	Feb	Mar	Apr	May	Jun	Jul	Aug	Sep	Oct	Nov	Dec	YEAR
2024	2.79%	8.05%	1.87%	-7.34%	3.26%	0.75%							9.07%
2023	10.36%	-1.67%	6.53%	2.29%	-1.80%	4.35%	1.61%	-5.86%	-8.00%	-3.69%	10.98%	5.64%	20.40%
2022	-11.46%	-5.89%	-0.12%	-10.82%	-2.85%	-8.48%	9.97%	-8.07%	-11.84%	3.87%	12.09%	-3.68%	-34.03%
2021	-1.35%	-0.13%	-0.02%	4.61%	2.94%	3.63%	2.52%	-0.34%	-7.67%	6.68%	-2.46%	1.48%	9.50%

Actinver

Asset Management

Acostúmbrate a ganar más® For more information, please visit: https://www.actinver.com/fondos https://www.actinver.com/esfera

Call Center (CAT) +52 55-1103-6699

From:

Where to buy:

- Online Banking (e-Actinver)
- Online Broker (Bursanet) • Actinver Brokerage Firm/Bank
- Before investing please:

Consider the investment objectives, risks, charges and expenses of the fund or annuity and its investment options. Contact Actinver for a free prospectus and, if available, summary prospectus containing this information. Read it carefully.

All data based on holdings as of Jun 28, 2024.
The chart reflects a hypothetical \$1,000 USD investment (management and local taxes deducted, assumes reinvestment of dividends, coupons and/or capital gains calculated) calculated as of Jun 28, 2024.
Exployed Funds' absolute returns in USD (management and local taxes deducted according to the share class) as of Jun 28, 2024.
Exployed Funds' absolute returns in USD (management and local taxes deducted according to the share class) as of Jun 28, 2024.
Exployed Funds' absolute returns and principal value of an investment will fluctuate so that an investment return and principal value of an investment will fluctuate so that an investor's shares, when sold or redeem, may be worth more or less than the original cost.

Investment return and principal value of an investment will fluctuate so that an investor's shares, when sold or redeem, may be Past performance and does not guarantee future results. Performance could be positive or negative. The Funds are regulated by Comisión Nacional Bancaria y de Valores (CNBV), local regulator for investment funds.