# **ESFERA**

**Global Equity** 

# Actinver

**Global Equity** 

Asset Management

### **FUND'S DESCRIPTION**



(\$)

Global Equity Fund, actively managed which seeks to outperform the MSCI World Index in the long term.

#### **FUND KEY ASPECTS**

- 1. Active Managed Global Equity Fund.
- 2. Investment strategy is based on stock selection of companies with high
- performance standards globally.

3. Stock selection takes into consideration some or all of ESG (Environmental, Social and Governance) Standards.

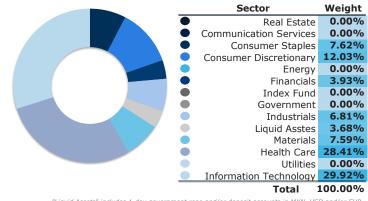
#### **ACTINVER FUNDS**

| ՠ֎ՠ | LOCAL                               | EQUIT | (        |         |         |                            |            | GL     | OBAL EQU | ITY     |         |         |               |
|-----|-------------------------------------|-------|----------|---------|---------|----------------------------|------------|--------|----------|---------|---------|---------|---------------|
| SZ2 | LOCAL                               | NEA   | RSHORING |         |         | GLO                        | OBAL       |        |          |         | Т       | EMATIK  |               |
|     | ACTIVAR ACTICRE                     | MAYA  | ACTIED   | ACTI500 | ACTIRVT | ESFERA                     | ACTGLCS    | OPORT1 | JPMRVUS  | TEMATIK | DIGITAL | ROBOTIK | ECOFUND SALUD |
|     | <ul> <li>Active Manageme</li> </ul> | ent 🕇 |          |         |         | <ul> <li>Active</li> </ul> | Management |        |          |         |         |         |               |

#### **TOP 10 HOLDINGS<sup>1</sup>**

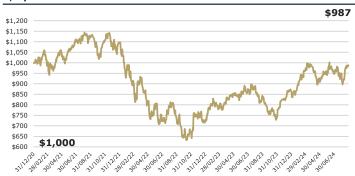
| ID Price Vendor | Issuer          | Sector    | Weight |
|-----------------|-----------------|-----------|--------|
| 1ASP_NVDA_*     | NVIDIA Corp     | Informati | 8.38%  |
| 1ASP_LIN1_N     | Linde PLC       | Materials | 5.13%  |
| 1ASP_RACE_N     | Ferrari NV      | Consumer  | 4.99%  |
| 1ASP_MSFT_*     | Microsoft Corp  | Informati | 4.93%  |
| 1ASP_ASML_N     | ASML Holding NV | Informati | 4.62%  |
| 1ASP_ILMN_*     | Illumina Inc    | Health Ca | 4.43%  |
| 1ASP_OR_N       | L'Oreal SA      | Consumer  | 3.98%  |
| 1ASP_ADYEN_N    | Adyen NV        | Financial | 3.93%  |
| 1ASP_ACOF_N     | Atlas Copco AB  | Industria | 3.91%  |
| 1ASP_CSL_N      | CSL Ltd         | Health Ca | 3.88%  |
|                 |                 | Total     | 48.17% |

#### SECTOR BREAKDOWN<sup>1</sup>

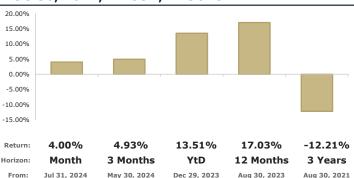


-"Liquid Assets" includes 1-day government repo and/or deposit accounts in MXN, USD and/or EUR.

#### **GROWTH OF HYPOTHETICAL** \$1,000.00 USD<sup>2</sup>



#### **CURRENT RETURNS AS OF** AUG 30, 2024; IN USD, ABSOLUTE<sup>3</sup>



#### CALENDAR RETURNS; IN USD, ABSOLUTE<sup>3</sup>

| Share Class<br>B | Jan     | Feb    | Mar    | Apr     | May    | Jun    | Jul   | Aug    | Sep     | Oct    | Nov    | Dec    | YEAR    |
|------------------|---------|--------|--------|---------|--------|--------|-------|--------|---------|--------|--------|--------|---------|
| 2024             | 2.79%   | 8.05%  | 1.87%  | -7.34%  | 3.26%  | 0.75%  | 0.07% | 4.00%  |         |        |        |        | 13.51%  |
| 2023             | 10.36%  | -1.67% | 6.53%  | 2.29%   | -1.80% | 4.35%  | 1.61% | -5.86% | -8.00%  | -3.69% | 10.98% | 5.64%  | 20.40%  |
| 2022             | -11.46% | -5.89% | -0.12% | -10.82% | -2.85% | -8.48% | 9.97% | -8.07% | -11.84% | 3.87%  | 12.09% | -3.68% | -34.03% |
| 2021             | -1.35%  | -0.13% | -0.02% | 4.61%   | 2.94%  | 3.63%  | 2.52% | -0.34% | -7.67%  | 6.68%  | -2.46% | 1.48%  | 9.50%   |

#### Call Center (CAT) +52 55-1103-6699

- Where to buy:
- Online Banking (e-Actinver)
- Online Broker (Bursanet)
- Actinver Brokerage Firm/Bank

Before investing please:

Consider the investment objectives, risks, charges and expenses of the fund or annuity and its investment options. Contact Actinver for a free prospectus and, if available, summary prospectus containing this information. Read it carefully.

For more information, please visit: https://www.actinver.com/fondos https://www.actinver.com/esfera

Actinver

All data based on holdings as of Aug 30, 2024. The chart reflects a hypothetical \$1,000 USD investment (management and local taxes deducted, assumes reinvestment of dividends, coupons and/or capital gains calculated) calculated as of Aug 30, 2024. True chart reflects a hypothetical \$1,000 USD investment (management and local taxes deducted, assumes reinvestment of dividends, coupons and/or capital gains calculated) calculated as of Aug 30, 2024. The chart reflects and floer and users and users and users and users can be an investment soft or redeem, may be worth more or less than the original cost.

Investment return and principal value of an investment will fluctuate so that an investor's shares, when sold or redeem, may be Past performance and does not guarantee future results. Performance could be positive or negative. The Funds are regulated by Comisión Nacional Bancaria y de Valores (CNBV), local regulator for investment funds.

Asset

Management

Acostúmbrate a ganar más®

## August, 2024

| KEY INFORMATION |   |            |  |  |  |
|-----------------|---|------------|--|--|--|
| Share Class     | В   | (399.8 mp) |  |  |  |
| ID Price Vendor | 52_ESF                                    | ERA_B      |  |  |  |
| ISIN            | MX52E                                     | S020093    |  |  |  |
| Term            | Long-T                                    | erm        |  |  |  |
| Rating          | N/A                                       |            |  |  |  |
| Investor        | Individual, Legal Entity, Non-<br>Taxable |            |  |  |  |
| Buy             | Every busi                                | ness day   |  |  |  |
| Sell            | Daily                                     |            |  |  |  |
| Settlement Date | 24 hrs.                                   |            |  |  |  |
| AUM's (mp)      | 441.31                                    | L          |  |  |  |
|                 |   |            |  |  |  |