# **ECOFUND**

# **Global Equity**

### **FUND'S DESCRIPTION**

May, 2024



Global Equity Fund with an Investment Strategy based on companies focused on sustainable development goals.

### WHY INVEST IN OUR FUND?

1. Active Managed Global Equity Fund.



- 2. Fund's strategy based on companies following sustainable development goals i.e. mobility, energy efficiency, improved nutrition or preservation of natural resources.
- 3. To implement its strategy, the fund is unconstrained in regards to companies' market capitalization or country bias, in order to access companies with the best technological profile in line with principles listed above.

Actinve	- I	sset Managemen
Discretionary  KEY INFORMATION	1	
Share Class	В	(81.4 mp)
ID Price Vendor	52_ECO	FUND_B
ISIN	MX52OP	0E0015
Term	Long-Te	rm
Rating	N/A	
Investor	Individual, L Taxable	egal Entity, Non-
Buy	Every busine	ess day
Sell	Daily	
Settlement Date	48 hrs.	
AUM's (mp)	107.82	

### **ACTINVER FUNDS**

1ASP\_WCN\_N

1ASP\_ASML\_N

1ASP\_SU\_N

**GLOBAL EQUITY** LOCAL EQUITY NEARSHORING **GLOBAL** ACTIVAR ACTICRE MAYA ACTIED ACTISOO ACTIRVT ESFERA ACTGLCS OPORT1 JPMRVUS TEMATIK DIGITAL ROBOTIK ECOFUND SALUD

Industria...

Industria...

Active Management +

2.59%

2.58%

# TOP 10 HOLDINGS<sup>1</sup>

#### **ID Price Vendor Issuer** Sector Weight 1ISP CTEC \* Global X CleanTech ETF Funds 15.53% 1ASP\_NEE\_\* NextEra Energy Inc Utilities 3.50% 1ASP XYL \* Xylem Inc/NY Industria... 3.45% 1ASP\_FSLR\_\* 3.22% First Solar Inc. Informati... 1ASP\_IFX\_N Infineon Technologies A... Informati... 2.92% Cadence Design Systems ... 1ASP\_CDNS\_\* Informati... 2.82% 1ASP\_LIN1\_N Linde PLC Materials 2.65%

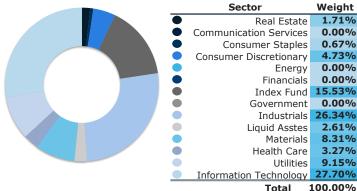
Waste Connections Inc

Schneider Electric SE

ASML Holding NV

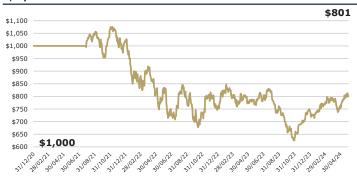
Informati... 2.55% Total 41.80%

## SECTOR BREAKDOWN<sup>1</sup>

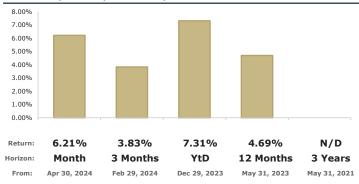


Total -"Liquid Assets" includes 1-day government repo and/or deposit accounts in MXN, USD and/or EUR.

# **GROWTH OF HYPOTHETICAL** \$1,000.00 USD<sup>2</sup>



# **CURRENT RETURNS AS OF** MAY 31, 2024; IN USD, ABSOLUTE<sup>3</sup>



# CALENDAR RETURNS; IN USD, ABSOLUTE<sup>3</sup>

			,										
Share Class B	Jan	Feb	Mar	Apr	May	Jun	Jul	Aug	Sep	Oct	Nov	Dec	YEAR
2024	-1.25%	4.66%	3.01%	-5.10%	6.21%								7.31%
2023	9.04%	-3.58%	2.13%	-3.87%	-1.84%	5.18%	1.91%	-7.79%	-9.15%	-7.44%	9.80%	6.90%	-1.15%
2022	-13.01%	-0.98%	2.99%	-10.50%	1.24%	-12.05%	12.37%	-4.27%	-10.09%	4.67%	9.84%	-6.11%	-26.18%
2021								1.30%	-7.19%	9.54%	-4.95%	1.38%	-0.76%



**Asset** Management

Acostúmbrate a ganar más® For more information, please visit: https://www.actinver.com/fondos https://www.actinver.com/ecofund

### Call Center (CAT) +52 55-1103-6699

Where to buy:

- Online Banking (e-Actinver)
- Online Broker (Bursanet) • Actinver Brokerage Firm/Bank
- Before investing please:

Consider the investment objectives, risks, charges and expenses of the fund or annuity and its investment options. Contact Actinver for a free prospectus and, if available, summary prospectus containing this information. Read it carefully.

All data based on holdings as of May 31, 2024.
The chart reflects a hypothetical \$1,000 USD investment (management and local taxes deducted, assumes reinvestment of dividends, coupons and/or capital gains calculated) calculated as of May 31, 2024.
Equity Funds' absolute returns in USD (management and local taxes deducted according to the share class) as of May 31, 2024.
Evestment return and principal value of an investment will fluctuate so that an investor's shares, when sold or redeem, may be worth more or less than the original cost.

Investment return and principal value of an investment will fluctuate so that an investor's shares, when sold or redeem, may b Past performance and does not guarantee future results. Performance could be positive or negative. The Funds are regulated by Comisión Nacional Bancaria y de Valores (CNBV), local regulator for investment funds.