ECOFUND

Global Equity

April, 2024



Global Equity Fund with an Investment Strategy based on companies focused on sustainable development goals.

WHY INVEST IN OUR FUND?

FUND'S DESCRIPTION

1. Active Managed Global Equity Fund.



- 2. Fund's strategy based on companies following sustainable development goals i.e. mobility, energy efficiency, improved nutrition or preservation of natural resources.
- 3. To implement its strategy, the fund is unconstrained in regards to companies' market capitalization or country bias, in order to access companies with the best technological profile in line with principles listed above.

Actinver Management **Discretionary KEY INFORMATION** (78.2 mp) **Share Class ID Price Vendor** 52 ECOFUND B MX52OP0E0015 **ISIN** Term Long-Term Rating N/A Individual, Legal Entity, Non Investor Taxable Every business day Buy Sell Daily **Settlement Date** 48 hrs. 103.42 AUM's (mp)

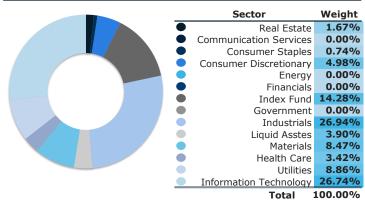
ACTINVER FUNDS

	LOCAL EQUITY				GLOBAL EQUITY									
[]		LOCAL NEARSHORING			G GLOBAL					TEMATIK				
	ACTIVAR	ACTICRE	MAYA	ACTIED	ACTI500	ACTIRVT	ESFERA	ACTGLCS	OPORT1	TEMATIK	DIGITAL	ROBOTIK ECOFUND	SALUD	
	- Ac	tive Management	+ '	•		Ac	tive Manageme	ent	+					

TOP 10 HOLDINGS¹

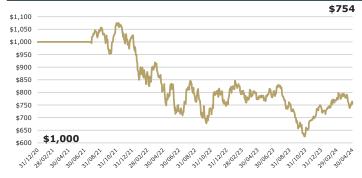
ID Price Vendor	Issuer	Sector	Weight
1ISP_CTEC_*	Global X CleanTech ETF	Funds	14.28%
1ASP_XYL_*	Xylem Inc/NY	Industria	3.35%
1ASP_NEE_*	NextEra Energy Inc	Utilities	3.08%
1ASP_CDNS_*	Cadence Design Systems	Informati	2.85%
1ASP_LIN1_N	Linde PLC	Materials	2.82%
1ASP_WCN_N	Waste Connections Inc	Industria	2.68%
1ASP_IFX_N	Infineon Technologies A	Informati	2.67%
1ASP_TOYT_N	Toyota Motor Corp	Consumer	2.60%
1ASP_SU_N	Schneider Electric SE	Industria	2.52%
1ASP_ASML_N	ASML Holding NV	Informati	2.52%
		Total	39.37%

SECTOR BREAKDOWN¹

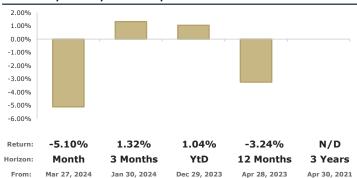


-"Liquid Assets" includes 1-day government repo and/or deposit accounts in MXN, USD and/or EUR.

GROWTH OF HYPOTHETICAL \$1,000.00 USD²



CURRENT RETURNS AS OF APR 30, 2024; IN USD, ABSOLUTE³



CALENDAR RETURNS; IN USD, ABSOLUTE³

Share Class B	Jan	Feb	Mar	Apr	May	Jun	Jul	Aug	Sep	Oct	Nov	Dec	YEAR
2024	-1.25%	4.66%	3.01%	-5.10%									1.04%
2023	9.04%	-3.58%	2.13%	-3.87%	-1.84%	5.18%	1.91%	-7.79%	-9.15%	-7.44%	9.80%	6.90%	-1.15%
2022	-13.01%	-0.98%	2.99%	-10.50%	1.24%	-12.05%	12.37%	-4.27%	-10.09%	4.67%	9.84%	-6.11%	-26.18%
2021								1.30%	-7.19%	9.54%	-4.95%	1.38%	-0.76%



Asset Management

Acostúmbrate a ganar más® For more information, please visit: https://www.actinver.com/fondos https://www.actinver.com/ecofund

Call Center (CAT) +52 55-1103-6699

Where to buy:

- Online Banking (e-Actinver)
- Online Broker (Bursanet) • Actinver Brokerage Firm/Bank

Before investing please:

Consider the investment objectives, risks, charges and expenses of the fund or annuity and its investment options. Contact Actinver for a free prospectus and, if available, summary prospectus containing this information. Read it carefully.

All data based on holdings as of Apr 30, 2024.
The chart reflects a hypothetical \$1,000 USD investment (management and local taxes deducted, assumes reinvestment of dividends, coupons and/or capital gains calculated) calculated as of Apr 30, 2024.
Equity Funds' absolute returns in USD (management and local taxes deducted according to the share class) as of Apr 30, 2024.
Investment return and principal value of an investment will fluctuate so that an investor's shares, when sold or redeem, may be worth more or less than the original cost.

Investment return and principal value of an investment will fluctuate so that an investor's shares, when sold or redeem, may be Past performance and does not guarantee future results. Performance could be positive or negative. The Funds are regulated by Comisión Nacional Bancaria y de Valores (CNBV), local regulator for investment funds.