DIGITAL

Global Equity

FUND'S DESCRIPTION

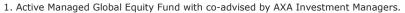
May, 2024



Global Equity Fund with an Investment Strategy based on companies related to development of technological solutions for the digital economy.

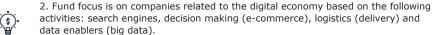
To execute this strategy the fund is co-advised by AXA Investment Managers.

WHY INVEST IN OUR FUND?



Total

40.05%



3. The adoption of digital economy is just starting and is currently on a phase of acceleration of growth perspectives.

Asset Actinver Management **Global Equity KEY INFORMATION** (524.7 mp) **Share Class ID Price Vendor** 52_DIGITAL_B MX52DI1G00C6 **ISIN** Long-Term Term Rating N/A Individual, Legal Entity, Non Investor Taxable Every business day Buy Sell Daily **Settlement Date** 48 hrs. 594.49 AUM's (mp)

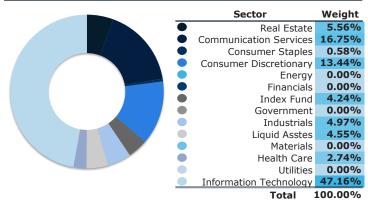
ACTINVER FUNDS

GLOBAL EQUITY LOCAL EQUITY **GLOBAL TEMATIK** NEARSHORING ACTIVAR ACTICRE MAYA ACTIED ACTISOO ACTIRVT ESFERA ACTGLCS OPORT1 JPMRVUS TEMATIK DIGITAL ROBOTIK ECOFUND SALUD Active Management +

TOP 10 HOLDINGS¹

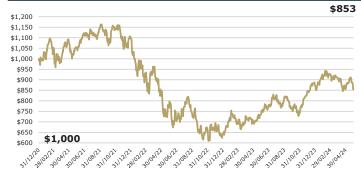
ID Price Vendor Issuer Sector Weight 1ASP AMZN * Amazon.com Inc Consumer ... 5.19% 1ASP_GOOG_* Alphabet Inc Communica... 5.07% 1ASP MSFT * Microsoft Corp Informati... 4.62% 1ISP_QTEC_* First Trust NASDAQ-100 ... 4.24% Funds 1ASP_V_* Visa Inc Informati... 3.89% 1ASP_NOWW_* ServiceNow Inc Informati... 3.75% 1ASP_CRM_* 3.55% salesforce.com Inc Informati... 1ASP_AAPL_* Apple Inc Informati... 3.40% 1ASP_BKNG * Consumer ... 3.23% Booking Holdings Inc 1ASP_NFLX_* Netflix Inc Communica.. 3.11%

SECTOR BREAKDOWN¹

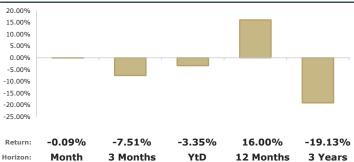


-"Liquid Assets" includes 1-day government repo and/or deposit accounts in MXN, USD and/or EUR.

GROWTH OF HYPOTHETICAL \$1,000.00 USD²



CURRENT RETURNS AS OF MAY 31, 2024; IN USD, ABSOLUTE³



Dec 29, 2023

CALENDAR RETURNS; IN USD, ABSOLUTE³

			,										
Share Class B	Jan	Feb	Mar	Apr	May	Jun	Jul	Aug	Sep	Oct	Nov	Dec	YEAR
2024	2.23%	2.21%	-1.27%	-6.24%	-0.09%								-3.35%
2023	11.76%	-3.26%	5.18%	-2.51%	3.63%	6.10%	5.97%	-1.44%	-6.08%	-2.73%	12.81%	5.09%	37.90%
2022	-10.18%	-5.25%	0.26%	-12.04%	-6.49%	-8.73%	9.71%	-4.14%	-12.81%	3.38%	2.84%	-6.53%	-41.63%
2021	-0.29%	2.49%	-2.33%	7.80%	-1.94%	5.05%	0.73%	2.54%	-5.67%	5.46%	-4.92%	1.17%	9.69%

From:

Apr 30, 2024

Actinver

Asset Management

Acostúmbrate a ganar más® For more information, please visit https://www.actinver.com/fondos https://www.actinver.com/digital

Call Center (CAT) +52 55-1103-6699

Where to buy:

- Online Banking (e-Actinver)
- Online Broker (Bursanet) • Actinver Brokerage Firm/Bank
- Before investing please:

Feb 29, 2024

Consider the investment objectives, risks, charges and expenses of the fund or annuity and its investment options. Contact Actinver for a free prospectus and, if available, summary prospectus containing this information. Read it carefully.

May 31, 2023

May 31, 2021

All data based on holdings as of May 31, 2024.
The chart reflects a hypothetical \$1,000 USD investment (management and local taxes deducted, assumes reinvestment of dividends, coupons and/or capital gains calculated) calculated as of May 31, 2024. Equity Funds' absolute returns in USD (management and local taxes deducted according to the share class) as of May 31, 2024.
Investment return and principal value of an investment will fluctuate so that an investor's shares, when sold or redeem, may be worth more or less than the original cost.

Investment return and principal value of an investment will fluctuate so that an investor's shares, when sold or redeem, may be Past performance and does not guarantee future results. Performance could be positive or negative. The Funds are regulated by Comisión Nacional Bancaria y de Valores (CNBV), local regulator for investment funds.