# **DIGITAL**

## **Global Equity**

#### **FUND'S DESCRIPTION**

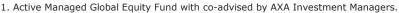
August, 2024



Global Equity Fund with an Investment Strategy based on companies related to development of technological solutions for the digital economy.

To execute this strategy the fund is co-advised by AXA Investment Managers.

#### **FUND KEY ASPECTS**





- 2. Fund focus is on companies related to the digital economy based on the following activities: search engines, decision making (e-commerce), logistics (delivery) and data enablers (big data).
- 3. The adoption of digital economy is just starting and is currently on a phase of acceleration of growth perspectives.

#### Actinver Management **Global Equity KEY INFORMATION** (561.9 mp) **Share Class ID Price Vendor** 52\_DIGITAL\_B MX52DI1G00C6 **ISIN** Term Long-Term Rating N/A Individual, Legal Entity, Non Investor Taxable Every business day Buy Sell Daily **Settlement Date** 24 hrs. 650.59 AUM's (mp)

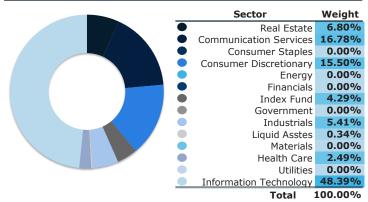
#### **ACTINVER FUNDS**

**GLOBAL EQUITY** LOCAL EQUITY NEARSHORING **GLOBAL TEMATIK** ACTIVAR ACTICRE MAYA ACTIED ACTISOO ACTIRVT ESFERA ACTGLCS OPORT1 JPMRVUS TEMATIK DIGITAL ROBOTIK ECOFUND SALUD Active Management Active Management 🛨

#### TOP 10 HOLDINGS<sup>1</sup>

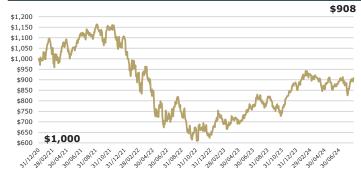
ID Price Vendor	Issuer	Sector	Weight		
1ASP_AMZN_*	Amazon.com Inc	Consumer	5.03%		
1ASP_GOOG_*	Alphabet Inc	Communica	5.00%		
1ASP_NOWW_*	ServiceNow Inc	Informati	4.66%		
1ASP_MSFT_*	Microsoft Corp	Informati	4.61%		
1ISP_QTEC_*	First Trust NASDAQ-100	Funds	4.29%		
1ASP_PLD_*	Prologis Inc	Real Esta	4.03%		
1ASP_AAPL_*	Apple Inc	Informati	4.02%		
1ASP_BKNG_*	Booking Holdings Inc	Consumer	3.91%		
1ASP_CRM_*	salesforce.com Inc	Informati	3.75%		
1ASP_V_*	Visa Inc	Informati	3.68%		
		Total	42.97%		

#### SECTOR BREAKDOWN<sup>1</sup>

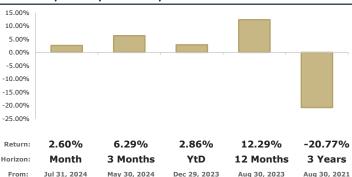


-"Liquid Assets" includes 1-day government repo and/or deposit accounts in MXN, USD and/or EUR.

# **GROWTH OF HYPOTHETICAL** \$1,000.00 USD<sup>2</sup>



# **CURRENT RETURNS AS OF** AUG 30, 2024; IN USD, ABSOLUTE<sup>3</sup>



### CALENDAR RETURNS; IN USD, ABSOLUTE<sup>3</sup>

Share Class B	Jan	Feb	Mar	Apr	May	Jun	Jul	Aug	Sep	Oct	Nov	Dec	YEAR
2024	2.23%	2.21%	-1.27%	-6.24%	-0.09%	4.22%	-0.47%	2.60%					2.86%
2023	11.76%	-3.26%	5.18%	-2.51%	3.63%	6.10%	5.97%	-1.44%	-6.08%	-2.73%	12.81%	5.09%	37.90%
2022	-10.18%	-5.25%	0.26%	-12.04%	-6.49%	-8.73%	9.71%	-4.14%	-12.81%	3.38%	2.84%	-6.53%	-41.63%
2021	-0.29%	2.49%	-2.33%	7.80%	-1.94%	5.05%	0.73%	2.54%	-5.67%	5.46%	-4.92%	1.17%	9.69%



**Asset** Management

Acostúmbrate a ganar más® For more information, please visit: https://www.actinver.com/fondos https://www.actinver.com/digital

#### Call Center (CAT) +52 55-1103-6699

From:

Where to buy:

- Online Banking (e-Actinver)
- Online Broker (Bursanet) • Actinver Brokerage Firm/Bank
- Before investing please:

Consider the investment objectives, risks, charges and expenses of the fund or annuity and its investment options. Contact Actinver for a free prospectus and, if available, summary prospectus containing this information. Read it carefully.

All data based on holdings as of Aug 30, 2024.
The chart reflects a hypothetical \$1,000 USD investment (management and local taxes deducted, assumes reinvestment of dividends, coupons and/or capital gains calculated) calculated as of Aug 30, 2024.
Equity Funds' absolute returns in USD (management and local taxes deducted according to the share class) as of Aug 30, 2024.
Investment return and principal value of an investment will fluctuate so that an investor's shares, when sold or redeem, may be worth more or less than the original cost.

Investment return and principal value of an investment will fluctuate so that an investor's shares, when sold or redeem, may be Past performance and does not guarantee future results. Performance could be positive or negative. The Funds are regulated by Comisión Nacional Bancaria y de Valores (CNBV), local regulator for investment funds.