ALTERN

FUND'S DESCRIPTION



(\$)

Fixed Income Fund, managed on discretionary basis by investing in different expiration date bonds depending on market conditions, Low-Moderate Risk Profile and monthly sales.

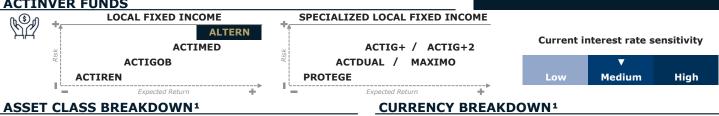
WHY INVEST IN OUR FUND?

1. The Fund's objective is capital appreciation above any given CETES maturity bond (Local Zero-Coupon Bonds) in a long-term investment horizon.

2. Active management seeking to benefit from long-term trends whithin the Government and Corporate Debt Markets.

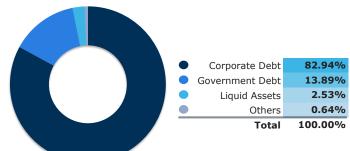
3. Investment process seeking to take advantage of short-term volatility opportunities, in order to maximize long-term performance.

ACTINVER FUNDS



Local Fixed Income

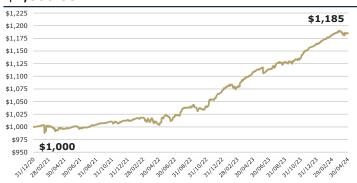
April, 2024



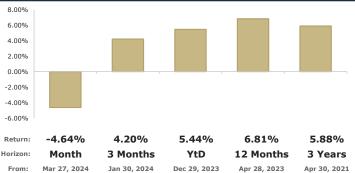


"Others" includes equity, fx, clearing thresholds and/or derivatives mark to market. -"Liquid Assets" includes 1-day government repo and/or deposit accounts in MXN, USD and/or EUR.

GROWTH OF HYPOTHETICAL \$1,000.00 MXN²



CURRENT RETURNS AS OF APR 30, 2024; IN MXN, ANNUALIZED³



CALENDAR RETURNS: IN MXN, ANNUAL 17ED³

| CALLNDAR KLTORNS, IN MAN, ANNOALIZED ³ Min. 12M: -4.64% (Apr-2024); Max. 12M: 20.11% (Nov-2023) | | | | | | | | | | | | | |
|---|--------|--------|--------|---------|--------|--------|--------|-------|--------|-------|--------|--------|-------|
| Share Class B | Jan | Feb | Mar | Apr | May | Jun | Jul | Aug | Sep | Oct | Nov | Dec | YEAR |
| 2024 | 9.02% | 10.11% | 8.39% | -4.64% | | | | | | | | | 5.44% |
| 2023 | 12.39% | -4.17% | 21.86% | 12.19% | 8.50% | -1.84% | 13.75% | 2.10% | 2.11% | 7.14% | 20.11% | 10.75% | 8.53% |
| 2022 | 3.16% | 1.71% | -0.97% | -13.59% | 23.04% | -1.35% | 18.38% | 3.53% | -4.05% | 5.43% | 19.05% | 19.93% | 5.63% |
| 2021 | 3.54% | -3.17% | -6.69% | 3.51% | 4.89% | -2.81% | 2.35% | 5.84% | 3.59% | 3.46% | -0.85% | 4.63% | 1.38% |
| 2021 | 3.54% | -3.17% | -6.69% | 3.51% | 4.89% | -2.81% | 2.35% | 5.84% | 3.59% | 3.46% | -0.85% | 4.63% | 1.38% |

Call Center (CAT) +52 55-1103-6699

Where to buy:

- Online Banking (e-Actinver)
- Online Broker (Bursanet)
- Actinver Brokerage Firm/Bank

Before investing please:

Consider the investment objectives, risks, charges and expenses of the fund or annuity and its investment options. Contact Actinver for a free prospectus and, if available, summary prospectus containing this information. Read it carefully.

Acostúmbrate a ganar más® For more information, please visit: https://www.actinver.com/fondos https://www.actinver.com/altern

Actinver

https://www.actintver.com/autern 1. All data based on holdings as of Apr 30, 2024. 2. The chart reflects a hypothetical \$1,000 MXN investment (management and local taxes deducted, assumes reinvestment of dividends, coupons and/or capital gains calculated) calculated as of Apr 30, 2024. 3. Fixed Income Funds' annualized returns in MXN (management and local taxes deducted according to the share class) as of Apr 30, 2024. Investment return and principal value of an investment will fluctuate so that an investor's shares, when sold or redeem, may be worth more or less than the original cost. **Past performance and does not guarantee future results. Performance could be positive or negative. The Funds are regulated by Comisión Nacional Bancaria y de Valores (CNBV), local regulator for investment funds.**

Asset

Management



Discretionary

| KEY INFORMATION | | | | | |
|-----------------|---------------------|------------------------|--|--|--|
| Share Class | В | (5,387.8 mp) | | | |
| ID Price Vendor | 51_ALTERN_B | | | | |
| ISIN | MX51AL2G00J8 | | | | |
| Term | Long-Term | | | | |
| Rating | AA/2 HR | | | | |
| Investor | Individu Taxable | al, Legal Entity, Non- | | | |
| Buy | Every business day | | | | |
| Sell | Daily | | | | |
| Settlement Date | 24 hr | S. | | | |
| AUM's (mp) | 7,63 | 5.65 | | | |