ACTIVAR

Local Equity

FUND'S DESCRIPTION

April, 2024



Passive Equity Fund which tracks the S&P/BMV IPC Index, the main index of the BMV (Mexican Stock Exchange).

WHY INVEST IN OUR FUND?



- 1. Passive Equity Fund which tracks the S&P/BMV IPC Index.
- 2. The Mexican Stock Exchange is the second most important market in Latin American region.
- 3. Latin American Markets belong to Emerging Markets category and for this reason are elegible for Global Portfolios allocation.

Actinver Management Equity - S&P/BMV IPC Indexed **KEY INFORMATION** (437.5 mp) **Share Class ID Price Vendor** 52_ACTIVAR_B MXP001301102 **ISIN** Long-Term Term Rating N/A Individual, Legal Entity, Non Investor Taxable Every business day Buy Sell Daily **Settlement Date** 48 hrs. 494.09 AUM's (mp)

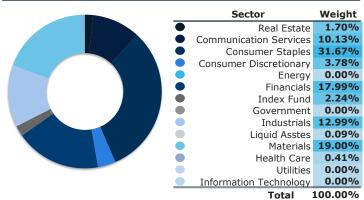
ACTINVER FUNDS

) _Ш	LOCAL EQI	GLOBAL EQUITY										
27	LOCAL	GLOBAL					TEMATIK					
	ACTIVAR ACTICRE MA	YA ACTIED	ACTI500	ACTIRVT	ESFERA	ACTGLCS	OPORT1	TEMATIK	DIGITAL	ROBOTIK ECOF	UND SALUD	
	Active Management	- + -*		Ac	tive Manageme	ent	+					

TOP 10 HOLDINGS¹

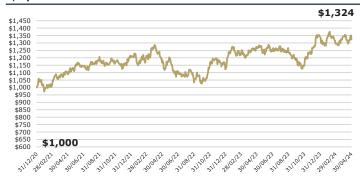
ID Price Vendor Issuer Sector Weight 1 GFNORTE O Grupo Financiero Banort... 10.80% Financial... Consumer ... 1_FEMSA_UBD Fomento Economico Mexic... 9.73% 1 GMEXICO B Grupo Mexico SAB de CV Materials 9.20% America Movil SAB de CV 8.91% 1 AMX B Communica... 1_WALMEX_* Wal-Mart de Mexico SAB ... Consumer ... 8.66% 1 CEMEX CPO Cemex SAB de CV Materials 6.45% 1 GAP B Grupo Aeroportuario del... Industria... 3.83% 1 BIMBO A Grupo Bimbo SAB de CV Consumer ... 3.63% 1_ASUR_B Grupo Aeroportuario del... 3.57% Industria... 1_AC_* Arca Continental SAB de.. Consumer .. 2.70% Total 67.48%

SECTOR BREAKDOWN¹

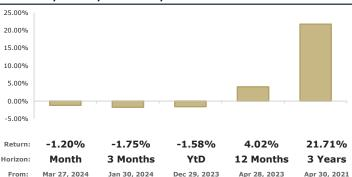


-"Liquid Assets" includes 1-day government repo and/or deposit accounts in MXN, USD and/or EUR.

GROWTH OF HYPOTHETICAL \$1,000.00 MXN²



CURRENT RETURNS AS OF APR 30, 2024; IN MXN, ABSOLUTE³



CALENDAR RETURNS; IN MXN, ABSOLUTE³

Share Class B	Jan	Feb	Mar	Apr	May	Jun	Jul	Aug	Sep	Oct	Nov	Dec	YEAR
2024	-0.11%	-3.52%	3.37%	-1.20%									-1.58%
2023	12.45%	-3.33%	1.93%	2.39%	-3.94%	1.90%	2.51%	-3.37%	-4.11%	-3.17%	10.52%	6.22%	19.91%
2022	-3.73%	3.86%	5.95%	-8.98%	1.66%	-8.18%	1.18%	-6.38%	-0.79%	11.80%	3.86%	-5.82%	-7.50%
2021	-2.74%	3.70%	5.78%	1.95%	6.28%	-1.20%	1.18%	4.40%	-3.56%	-0.14%	-2.58%	7.15%	21.28%

From:

Actinver

Asset Management

Acostúmbrate a ganar más® For more information, please visit: https://www.actinver.com/fondos https://www.actinver.com/activar

Call Center (CAT) +52 55-1103-6699

Where to buy:

- Online Banking (e-Actinver)
- Online Broker (Bursanet) • Actinver Brokerage Firm/Bank
- Before investing please:

Consider the investment objectives, risks, charges and expenses of the fund or annuity and its investment options. Contact Actinver for a free prospectus and, if available, summary prospectus containing this information. Read it carefully.

1. All data based on holdings as of Apr 30, 2024.
2. The chart reflects a hypothetical \$1,000 MXN investment (management and local taxes deducted, assumes reinvestment of dividends, coupons and/or capital gains calculated) calculated as of Apr 30, 2024.
3. Equity Funds' absolute returns in MXN (management and local taxes deducted according to the share class) as of Apr 30, 2024.
3. Equity Funds' absolute returns in MXN (management and local taxes deducted according to the share class) as of Apr 30, 2024.
3. Equity Funds' absolute returns in MXN (management and local taxes deducted according to the share class) as of Apr 30, 2024.
3. Equity Funds' absolute returns in MXN (management and local taxes deducted, assumes reinvestment of dividends, coupons and/or capital gains calculated) calculated as of Apr 30, 2024.
3. Equity Funds' absolute returns in MXN (management and local taxes deducted, assumes reinvestment of dividends, coupons and/or capital gains calculated) calculated as of Apr 30, 2024.
3. Equity Funds' absolute returns in MXN (management and local taxes deducted, assumes reinvestment of dividends, coupons and/or capital gains calculated) calculated as of Apr 30, 2024.
3. Equity Funds' absolute returns in MXN (management and local taxes deducted, assumes reinvestment of dividends, coupons and/or capital gains calculated) calculated as of Apr 30, 2024.
3. Equity Funds' absolute returns in MXN (management and local taxes deducted, assumes reinvestment of dividends, coupons and/or capital gains calculated) calculated as of Apr 30, 2024.
3. Equity Funds' absolute returns in MXN (management and local taxes deducted, assumes reinvestment of dividends, coupons and/or capital gains calculated) calculated as of Apr 30, 2024.
3. Equity Funds' absolute returns in MXN (management and local taxes deducted, assumes reinvestment of dividends, coupons and/or capital gains calculated) calculated as of Apr 30, 2024.
3. Equity Funds' absolute returns in MXN (management and local taxes deducted, assumes reinvestment of div