ACTIRVT

Global Equity

FUND'S DESCRIPTION

May, 2024



Foreign Equity Fund which tracks the USA Stock Market, the fund aims to preserve capital denominated in MXN during the one-year lock-in investment period. The fund mainly invests in options, warrants and structured notes with the purpouse to guarantee the principal whilst maintaining an indexation to the USA Stock Market.

WHY INVEST IN OUR FUND?

1. Access to the expected growth in the long term of risk assets that compares better to risk-free investment options.



- 2. The fund seeks to preserve capital denominated in MXN in the event of expected losses in the equity markets.
- 3. The fund grants exposure to the USA Stock Market whilst seeking to preserve

Actinver Management **Discretionary KEY INFORMATION** (1,261.6 mp) **Share Class ID Price Vendor** 52_ACTIRVT_B MX52OP0F0014 **ISIN** Long-Term Term Rating N/A ual, Legal Entity, Nor Investor Business days approved by the Buy Sell **Settlement Date** 48 hrs. AUM's (mp) 1,313,44 Normales: Una vez concluido periodo de protección de capital. Anticipadas: Dos cuatrimestrales, en días hábiles determinados por ejo de Administración

ACTINVER FUNDS

LOCAL EQUITY NEARSHORING

GLOBAL

ACTIVAR ACTICRE MAYA ACTIED

ACTI500 ACTIRVT

ESFERA ACTGLCS OPORT1 JPMRVUS TEMATIK DIGITAL ROBOTIK ECOFUND SALUD

Active Management

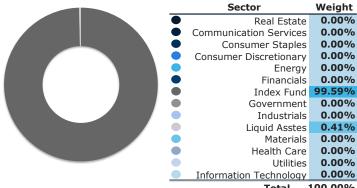
TOP 10 HOLDINGS¹

ID Price Vendor	Issuer	Sector	Weight
51_ACTICOB_FF	Actinver - Acticober SA	Funds	49.53%
52_ACTI500_FF	Fondo Prudential Intern	Funds	38.01%
1ISP_SPY_*	SPDR S&P 500 ETF Trust	Funds	7.97%
1ISP_SHV_*	iShares Short Treasury	Funds	2.85%
1ISP_BBUS_*	JPMorgan BetaBuilders U	Funds	1.23%

99.59% Total

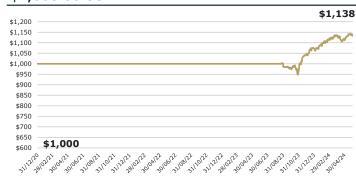
SECTOR BREAKDOWN¹

GLOBAL EQUITY

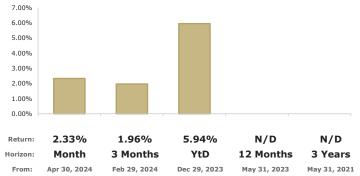


Total -"Liquid Assets" includes 1-day government repo and/or deposit accounts in MXN, USD and/or EUR.

GROWTH OF HYPOTHETICAL \$1,000.00 USD²



CURRENT RETURNS AS OF MAY 31, 2024; IN USD, ABSOLUTE³



CALENDAR RETURNS; IN USD, ABSOLUTE³

Share Class B	Jan	Feb	Mar	Apr	May	Jun	Jul	Aug	Sep	Oct	Nov	Dec	YEAR
2024	0.95%	2.93%	1.81%	-2.13%	2.33%								5.94%
2023									-0.57%	-1.62%	8.17%	3.00%	7.39%
2022													
2021													



Asset Management

Acostúmbrate a ganar más® For more information, please visit: https://www.actinver.com/fondos https://actinver.com/actirvt

Call Center (CAT) +52 55-1103-6699

Where to buy:

- Online Banking (e-Actinver)
- Online Broker (Bursanet) • Actinver Brokerage Firm/Bank
- Before investing please:

Consider the investment objectives, risks, charges and expenses of the fund or annuity and its investment options. Contact Actinver for a free prospectus and, if available, summary prospectus containing this information. Read it carefully.

All data based on holdings as of May 31, 2024.
The chart reflects a hypothetical \$1,000 USD investment (management and local taxes deducted, assumes reinvestment of dividends, coupons and/or capital gains calculated) calculated as of May 31, 2024. Equity Funds' absolute returns in USD (management and local taxes deducted according to the share class) as of May 31, 2024.
Investment return and principal value of an investment will fluctuate so that an investor's shares, when sold or redeem, may be worth more or less than the original cost.

Investment return and principal value of an investment will fluctuate so that an investor's shares, when sold or redeem, may be Past performance and does not guarantee future results. Performance could be positive or negative. The Funds are regulated by Comisión Nacional Bancaria y de Valores (CNBV), local regulator for investment funds.