ACTIRVT

Global Equity

FUND'S DESCRIPTION

April, 2024



Foreign Equity Fund which tracks the USA Stock Market, the fund aims to preserve capital denominated in MXN during the one-year lock-in investment period. The fund mainly invests in options, warrants and structured notes with the purpouse to guarantee the principal whilst maintaining an indexation to the USA Stock Market.

WHY INVEST IN OUR FUND?

1. Access to the expected growth in the long term of risk assets that compares better to risk-free investment options.



- 2. The fund seeks to preserve capital denominated in MXN in the event of expected losses in the equity markets.
- 3. The fund grants exposure to the USA Stock Market whilst seeking to preserve

Asset Actinver Management **Discretionary KEY INFORMATION** (1,251.9 mp) **Share Class ID Price Vendor** 52_ACTIRVT_B MX52OP0F0014 **ISIN** Long-Term Term Rating N/A Investor Business days approved by the Buy Sell **Settlement Date** 48 hrs. AUM's (mp) 1,303.03 Normales: Una vez concluido periodo de protección de capital. Anticipadas: Dos cuatrimestrales, en días hábiles determinados por

ACTINVER FUNDS

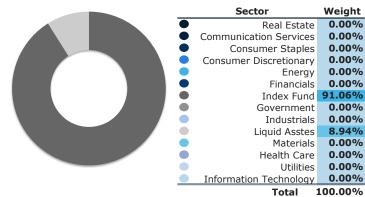
) (1)	LOCAL EQUITY				GLOBAL EQUITY									
27		LOCAL NEARSHORING			GLOBAL					TEMATIK				
	ACTIVAR	ACTICRE	MAYA	ACTIED	ACTI500	ACTIRVT	ESFERA	ACTGLCS	OPORT1	TEMATIK	DIGITAL	ROBOTIK ECOFUND	SALUD	
				•	A-6-1 M									

TOP 10 HOLDINGS¹

ID Price Vendor Issuer Sector Weight 51 ACTICOB FF 42.37% Actinver - Acticober SA... Funds 52_ACTI500_FF Fondo Prudential Intern... Funds 36.84% 1ISP SHV * iShares Short Treasury ... Funds 6.82% 1ISP SPY * SPDR S&P 500 ETF Trust 3.82% Funds 1ISP_BBUS_* JPMorgan BetaBuilders U... 1.19% **Funds**

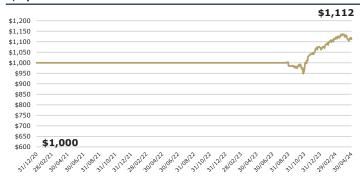
91.06% Total

SECTOR BREAKDOWN¹

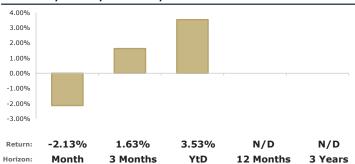


-"Liquid Assets" includes 1-day government repo and/or deposit accounts in MXN, USD and/or EUR.

GROWTH OF HYPOTHETICAL \$1,000.00 USD²



CURRENT RETURNS AS OF APR 30, 2024; IN USD, ABSOLUTE³



Dec 29, 2023

Apr 28, 2023

CALENDAR RETURNS; IN USD, ABSOLUTE³

Share Class B	Jan	Feb	Mar	Apr	May	Jun	Jul	Aug	Sep	Oct	Nov	Dec	YEAR
2024	0.95%	2.93%	1.81%	-2.13%									3.53%
2023									-0.57%	-1.62%	8.17%	3.00%	7.39%
2022													
2021													

Actinver

Asset Management

Acostúmbrate a ganar más® For more information, please visit. https://www.actinver.com/fondos https://actinver.com/actirvt

Call Center (CAT) +52 55-1103-6699

From:

Mar 27, 2024

Where to buy:

- Online Banking (e-Actinver)
- Online Broker (Bursanet) • Actinver Brokerage Firm/Bank
- Before investing please:

Jan 30, 2024

Consider the investment objectives, risks, charges and expenses of the fund or annuity and its investment options. Contact Actinver for a free prospectus and, if available, summary prospectus containing this information. Read it carefully.

Apr 30, 2021

All data based on holdings as of Apr 30, 2024.
The chart reflects a hypothetical \$1,000 USD investment (management and local taxes deducted, assumes reinvestment of dividends, coupons and/or capital gains calculated) calculated as of Apr 30, 2024.
Equity Funds' absolute returns in USD (management and local taxes deducted according to the share class) as of Apr 30, 2024.
Equity Funds' absolute returns in USD (management and local taxes deducted according to the share class) as of Apr 30, 2024.
Equity Funds' absolute returns in USD (management and local taxes deducted according to the share class) as of Apr 30, 2024.
Equity Funds' absolute returns in USD (management and local taxes deducted) as of Apr 30, 2024.
Equity Funds' absolute returns in USD (management and local taxes deducted) as of Apr 30, 2024.
Equity Funds' as of Apr 30, 2024.
Explored as of Apr

Investment return and principal value of an investment will fluctuate so that an investor's shares, when sold or redeem, may be past performance and does not guarantee future results. Performance could be positive or negative. The Funds are regulated by Comisión Nacional Bancaria y de Valores (CNBV), local regulator for investment funds.