ACTIED

Local Equity

May, 2024

Actinver

KEY INFORMATION

В

N/A

Taxable Every business day

Daily

48 hrs.

762.17

52_ACTIED_B MX52AC140000

Individual, Legal Entity, Non

Long-Term

Local Equity

Share Class

ISIN

Term

Buy

Sell

Rating

Investor

ID Price Vendor

Settlement Date

AUM's (mp)

Asset Management

(342.3 mp)

FUND'S DESCRIPTION



(s)

Active Managed Equity Fund focused on a stock portfolio of companies and sectors with future growth perspectives based on the nearshoring tesis in Mexico.

WHY INVEST IN OUR FUND?

1. Active Managed Equity Fund seeking to take advantage of opportunities based on the mexican nearshoring thesis.

2. Access to this economic long term opportunty.

3. Access to the expected growth in the long term as a consequence of the mexican nearshoring trend.

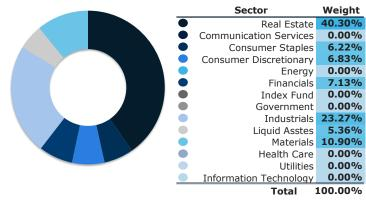
ACTINVER FUNDS

Ռ֎ղ	LOCAL	GLOBAL EQUITY											
S.	LOCAL NEARSHORING		GLOBAL							TEMATIK			
	ACTIVAR ACTICRE	MAYA	ACTIED	ACTI500	ACTIRVT	ESFERA	ACTGLCS	OPORT1	JPMRVUS	TEMATIK	DIGITAL	ROBOTIK	ECOFUND SALU
	Active Manageme		💻 Active Management 🕂										

TOP 10 HOLDINGS¹

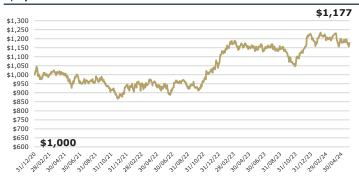
ID Price Vendor	Issuer	Sector	Weight
CF_FIBRAMQ_12	Macquarie Mexico Real E	Real Esta	6.74%
CF_FINN_13	Asesor de Activos Prism	Real Esta	6.42%
CF_FMTY_14	Fibra MTY SAPI de CV	Real Esta	6.41%
1_VESTA_*	Corp Inmobiliaria Vesta	Real Esta	6.36%
1_TRAXION_A	Grupo Traxion SAB de CV	Industria	5.99%
1_GAP_B	Grupo Aeroportuario del	Industria	5.65%
CF_FUNO_11	Fibra Uno Administracio	Real Esta	5.56%
1_GMXT_*	GMexico Transportes SAB	Industria	5.53%
CF_TERRA_13	PLA Administradora Indu	Real Esta	4.77%
1_OMA_B	Grupo Aeroportuario del	Industria	4.47%
		Total	57.89%

SECTOR BREAKDOWN¹



-"Liquid Assets" includes 1-day government repo and/or deposit accounts in MXN, USD and/or EUR.

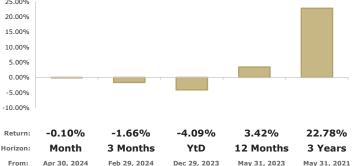
GROWTH OF HYPOTHETICAL \$1,000.00 MXN²



MAY 31, 2024; IN MXN, ABSOLUTE³ 25.00%

information. Read it carefully.

CURRENT RETURNS AS OF



Consider the investment objectives, risks, charges and expenses of

the fund or annuity and its investment options. Contact Actinver for a

free prospectus and, if available, summary prospectus containing this

CALENDAR RETURNS: IN MXN, ABSOLUTE³

Share Class B	Jan	Feb	Mar	Apr	Мау	Jun	Jul	Aug	Sep	Oct	Nov	Dec	YEAR
2024	-1.61%	-0.88%	1.71%	-3.21%	-0.10%								-4.09%
2023	7.80%	2.90%	-0.33%	-1.10%	-1.59%	0.02%	2.80%	-2.25%	-3.24%	-5.12%	8.51%	7.71%	16.04%
2022	-1.69%	1.70%	1.90%	-2.90%	1.79%	-2.57%	4.31%	-3.31%	-0.59%	3.25%	7.44%	2.67%	12.02%
2021	-2.17%	2.29%	0.75%	-0.69%	-4.27%	-0.53%	0.71%	3.28%	-1.74%	-5.98%	-4.39%	7.78%	-5.59%

Call Center (CAT) +52 55-1103-6699 Before investing please:

- Where to buy:
- Online Banking (e-Actinver)
- Online Broker (Bursanet)
- Actinver Brokerage Firm/Bank

For more information, please visit: https://www.actinver.com/fondos https://www.actinver.com/actied

Actinver

1. All data based on holdings as of May 31, 2024.
2. The chart reflects a hypothetical \$1,000 MXN investment (management and local taxes deducted, assumes reinvestment of dividends, coupons and/or capital gains calculated) calculated as of May 31, 2024.
3. Equity Funds' absolute returns in MXN (management and local taxes deducted, according to the share class) as of May 31, 2024.
Investment return and principal value of an investment will fluctuate so that an investor's shares, when sold or redeem, may be worth more or less than the original cost.
Past performance and does not guarantee future results. Performance could be positive or negative.
The Funds are regulated by Comisión Nacional Bancaria y de Valores (CNBV), local regulator for investment funds.

Acostúmbrate a ganar más®

Asset

Management