ACTICRE

Local Equity

May, 2024



Active Managed Equity Fund focused on a stock portfolio of companies with a significant market value discount and future growth perspectives.

WHY INVEST IN OUR FUND?

FUND'S DESCRIPTION



- 1. Active Managed Equity fund specialized on companies in the Mexican Stock Exchange.
- 2. Investment strategy based on companies with a significant market value discount and future growth perspectives.
- 3. Historically, value strategies are among the top performers in the long run.

Actinver Management **Discretionary KEY INFORMATION** (364.2 mp) **Share Class ID Price Vendor** 52_ACTICRE_B MXP0088U1193 **ISIN** Term Long-Term Rating N/A Investor Individual, Legal Entity Every business day Buy Sell Daily **Settlement Date** 48 hrs. 468.06 AUM's (mp)

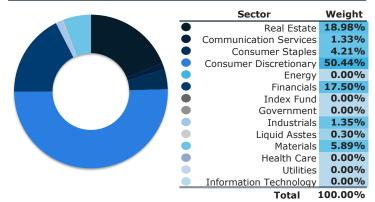
ACTINVER FUNDS

GLOBAL EQUITY LOCAL EQUITY **GLOBAL** NEARSHORING MAYA ACTIED ACTI500 ACTIRVT ESFERA ACTGLCS OPORT1 JPMRVUS TEMATIK DIGITAL ROBOTIK ECOFUND SALUD

TOP 10 HOLDINGS¹

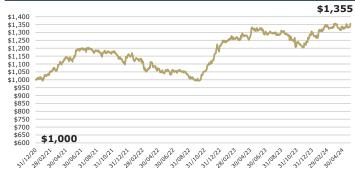
ID Price Vendor	Issuer	Sector	Weight
1_SPORT_S	Grupo Sports World SAB	Consumer	25.20%
CF_FINN_13	Asesor de Activos Prism	Real Esta	18.92%
1_VINTE_*	Vinte Viviendas Integra	Consumer	16.86%
1_ACTINVR_B	Corp Actinver SAB de CV	Financial	12.61%
1_CEMEX_CPO	Cemex SAB de CV	Materials	5.89%
1_CADU_A	Corpovael SA de CV	Consumer	5.00%
1_BAFAR_B	Grupo Bafar SAB de CV	Consumer	4.21%
1_ALTERNA_B	Alterna Asesoria Intern	Financial	3.56%
1_HCITY_*	Hoteles City Express SA	Consumer	3.21%
1_TRAXION_A	Grupo Traxion SAB de CV	Industria	1.35%
		Total	96.82%

SECTOR BREAKDOWN¹

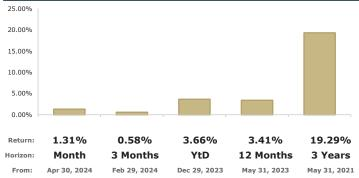


-"Liquid Assets" includes 1-day government repo and/or deposit accounts in MXN, USD and/or EUR.

GROWTH OF HYPOTHETICAL \$1,000.00 MXN²



CURRENT RETURNS AS OF MAY 31, 2024; IN MXN, ABSOLUTE³



CALENDAR RETURNS; IN MXN, ABSOLUTE³

Share Class B	Jan	Feb	Mar	Apr	May	Jun	Jul	Aug	Sep	Oct	Nov	Dec	YEAR
2024	0.35%	2.70%	0.49%	-1.20%	1.31%								3.66%
2023	2.79%	0.98%	2.06%	-1.47%	3.54%	-0.37%	-0.83%	1.32%	-2.12%	-3.92%	-0.21%	6.20%	7.81%
2022	-2.24%	-1.09%	-0.54%	-3.74%	-0.69%	-0.25%	-0.50%	-4.15%	-1.55%	5.76%	6.46%	8.16%	4.87%
2021	-0.10%	5.44%	3.66%	4.46%	-0.39%	5.17%	0.24%	-0.94%	-0.14%	-0.62%	-3.40%	1.67%	15.65%

Actinver

Asset Management

Acostúmbrate a ganar más® For more information, please visit: https://www.actinver.com/fondos https://www.actinver.com/acticre

Call Center (CAT) +52 55-1103-6699

Where to buy:

- Online Banking (e-Actinver)
- Online Broker (Bursanet) • Actinver Brokerage Firm/Bank
- Before investing please:

Consider the investment objectives, risks, charges and expenses of the fund or annuity and its investment options. Contact Actinver for a free prospectus and, if available, summary prospectus containing this information. Read it carefully.

1. All data based on holdings as of May 31, 2024.
2. The chart reflects a hypothetical \$1,000 MXN investment (management and local taxes deducted, assumes reinvestment of dividends, coupons and/or capital gains calculated) calculated as of May 31, 2024.
3. Equity Funds' absolute returns in MXN (management and local taxes deducted according to the share class) as of May 31, 2024.
3. Equity Funds' absolute returns in MXN (management and local taxes deducted according to the share class) as of May 31, 2024.
3. Equity Funds' absolute returns in MXN (management and local taxes deducted according to the share class) as of May 31, 2024.
3. Equity Funds' absolute returns in MXN (management and local taxes deducted according to the share class) as of May 31, 2024.
3. Equity Funds' absolute returns in MXN (management and local taxes deducted, assumes reinvestment of dividends, coupons and/or capital gains calculated) calculated as of May 31, 2024.
3. Equity Funds' absolute returns in MXN (management and local taxes deducted, assumes reinvestment of dividends, coupons and/or capital gains calculated) calculated as of May 31, 2024.
3. Equity Funds' absolute returns in MXN (management and local taxes deducted, assumes reinvestment of dividends, coupons and/or capital gains calculated) calculated as of May 31, 2024.
3. Equity Funds' absolute returns in MXN (management and local taxes deducted, assumes reinvestment of dividends, coupons and/or capital gains calculated) calculated as of May 31, 2024.
3. Equity Funds' absolute returns in MXN (management and local taxes deducted, assumes reinvestment of dividends, coupons and/or capital gains calculated) calculated as of May 31, 2024.
3. Equity Funds' absolute returns in MXN (management and local taxes deducted, assumes reinvestment of dividends, coupons and/or capital gains calculated) as of MXN (management and local taxes deducted, assumes reinvestment of dividends, coupons and/or capital gains calculated) as of MXN (management and local taxes deducted as of MXN (management an