# **ACTICRE**

#### **Local Equity**

#### June, 2024



Active Managed Equity Fund focused on a stock portfolio of companies with a significant market value discount and future growth perspectives.

#### **FUND KEY ASPECTS**

**FUND'S DESCRIPTION** 



- 1. Active Managed Equity fund specialized on companies in the Mexican Stock Exchange.
- 2. Investment strategy based on companies with a significant market value discount and future growth perspectives.
- 3. Historically, value strategies are among the top performers in the long run.

#### Actinver Management **Discretionary KEY INFORMATION** (322.6 mp) **Share Class ID Price Vendor** 52\_ACTICRE\_B MXP0088U1193 **ISIN** Long-Term Term Rating N/A Investor Individual, Legal Entity Every business day Buy Sell Daily **Settlement Date** 24 hrs. 422,44 AUM's (mp)

#### **ACTINVER FUNDS**

1\_CEMEX\_CPO

1 ALTERNA B

1\_AZTECA\_CPO

1\_HCITY\_\*

LOCAL EQUITY NEARSHORING

Materials

Financial...

**GLOBAL EQUITY** 

**GLOBAL** 

MAYA ACTIED ACTISOO ACTIRVT ESFERA ACTGLCS OPORT1 JPMRVUS TEMATIK DIGITAL ROBOTIK ECOFUND SALUD

### TOP 10 HOLDINGS<sup>1</sup>

#### **ID Price Vendor Issuer** Sector Weight 1 SPORT S Grupo Sports World SAB ... Consumer ... 24.35% Consumer ... 1\_VINTE\_\* Vinte Viviendas Integra... 17.19% CF FINN 13 Asesor de Activos Prism... Real Esta... 15.28% 1\_ACTINVR\_B Corp Actinver SAB de CV 12.85% Financial... 1\_CADU\_A Corpovael SA de CV 4.70% Consumer ... 1 BAFAR B Grupo Bafar SAB de CV 4.65% Consumer ...

Cemex SAB de CV

Alterna Asesoria Intern...

Hoteles City Express SA...

TV Azteca SAB de CV

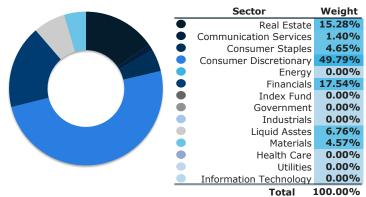
Consumer ... Communica... 1.40% Total 92.04%

4.57%

3.67%

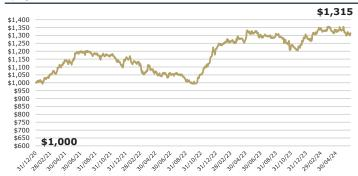
3.38%

### SECTOR BREAKDOWN<sup>1</sup>

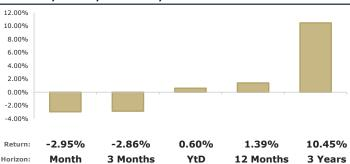


-"Liquid Assets" includes 1-day government repo and/or deposit accounts in MXN, USD and/or EUR.

## **GROWTH OF HYPOTHETICAL** \$1,000.00 MXN<sup>2</sup>



# **CURRENT RETURNS AS OF** JUN 28, 2024; IN MXN, ABSOLUTE<sup>3</sup>



Dec 29, 2023

CALENDAR RETURNS; IN MXN, ABSOLUTE<sup>3</sup>

Share Class B	Jan	Feb	Mar	Apr	May	Jun	Jul	Aug	Sep	Oct	Nov	Dec	YEAR
2024	0.35%	2.70%	0.49%	-1.20%	1.31%	-2.95%							0.60%
2023	2.79%	0.98%	2.06%	-1.47%	3.54%	-0.37%	-0.83%	1.32%	-2.12%	-3.92%	-0.21%	6.20%	7.81%
2022	-2.24%	-1.09%	-0.54%	-3.74%	-0.69%	-0.25%	-0.50%	-4.15%	-1.55%	5.76%	6.46%	8.16%	4.87%
2021	-0.10%	5.44%	3.66%	4.46%	-0.39%	5.17%	0.24%	-0.94%	-0.14%	-0.62%	-3.40%	1.67%	15.65%



**Asset** Management

Acostúmbrate a ganar más® For more information, please visit: https://www.actinver.com/fondos https://www.actinver.com/acticre

# Call Center (CAT) +52 55-1103-6699

From:

May 31, 2024

Where to buy:

- Online Banking (e-Actinver)
- Online Broker (Bursanet) • Actinver Brokerage Firm/Bank
- Before investing please:

Mar 27, 2024

Consider the investment objectives, risks, charges and expenses of the fund or annuity and its investment options. Contact Actinver for a free prospectus and, if available, summary prospectus containing this information. Read it carefully.

Jun 28, 2023

Jun 28, 2021

1. All data based on holdings as of Jun 28, 2024.
2. The chart reflects a hypothetical \$1,000 MXN investment (management and local taxes deducted, assumes reinvestment of dividends, coupons and/or capital gains calculated) calculated as of Jun 28, 2024.
3. Equity Funds' absolute returns in MXN (management and local taxes deducted according to the share class) as of Jun 28, 2024.
3. Equity Funds' absolute returns in MXN (management and local taxes deducted according to the share class) as of Jun 28, 2024.
3. Equity Funds' absolute returns in MXN (management and local taxes deducted according to the share class) as of Jun 28, 2024.
3. Equity Funds' absolute returns in MXN (management and local taxes deducted, assumes reinvestment of dividends, coupons and/or capital gains calculated) calculated as of Jun 28, 2024.
3. Equity Funds' absolute returns in MXN (management and local taxes deducted, assumes reinvestment of dividends, coupons and/or capital gains calculated) calculated as of Jun 28, 2024.
3. Equity Funds' absolute returns in MXN (management and local taxes deducted, assumes reinvestment of dividends, coupons and/or capital gains calculated) calculated as of Jun 28, 2024.
3. Equity Funds' absolute returns in MXN (management and local taxes deducted, assumes reinvestment of dividends, coupons and/or capital gains calculated) calculated as of Jun 28, 2024.
3. Equity Funds' absolute returns in MXN (management and local taxes deducted, assumes reinvestment of dividends, coupons and/or capital gains calculated) calculated as of Jun 28, 2024.
3. Equity Funds' absolute returns in MXN (management and local taxes deducted, assumes reinvestment of dividends, coupons and/or capital gains calculated) calculated as of Jun 28, 2024.
3. Equity Funds' absolute returns in MXN (management and local taxes deducted, assumes reinvestment of dividends, coupons and/or capital gains calculated) calculated as of Jun 28, 2024.
3. Equity Funds' absolute returns in MXN (management and local taxes deducted, assumes reinvestment of div