# ACTICRE

Local Equity

August, 2024

# Actinver

**KEY INFORMATION** 

**ID Price Vendor** 

Settlement Date

AUM's (mp)

В

N/A

Daily

24 hrs.

417.81

52\_ACTICRE\_B MXP0088U1193

Individual, Legal Entity

Every business day

Long-Term

Discretionary

Share Class

ISIN

Term

Buy

Sell

Rating

Investor

Asset Management

(317.9 mp)

# **FUND'S DESCRIPTION**



(\$)

Active Managed Equity Fund focused on a stock portfolio of companies with a significant market value discount and future growth perspectives.

# **FUND KEY ASPECTS**

1. Active Managed Equity fund specialized on companies in the Mexican Stock Exchange.

2. Investment strategy based on companies with a significant market value discount and future growth perspectives.

3. Historically, value strategies are among the top performers in the long run.

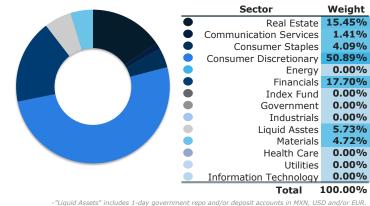
# **ACTINVER FUNDS**

<b>B</b>	LOCAL E	GLOBAL EQUITY											
"AL	LOCAL NEARSHORING			GLOBAL					ТЕМАТІК				
	ACTIVAR ACTICRE	MAYA	ACTIED	ACT1500	ACTIRVT	ESFERA	ACTGLCS	OPORT1	JPMRVUS	TEMATIK	DIGITAL	ROBOTIK	ECOFUND SALUD
	Active Managemen	nt 🕂				- Active	Management						

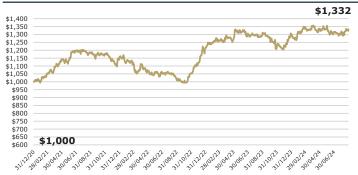
#### **TOP 10 HOLDINGS<sup>1</sup>**

<b>ID Price Vendor</b>	Issuer	Sector	Weight
1_SPORT_S	Grupo Sports World SAB	Consumer	25.38%
1_VINTE_*	Vinte Viviendas Integra	Consumer	17.19%
CF_FINN_13	Asesor de Activos Prism	Real Esta	15.45%
1_ACTINVR_B	Corp Actinver SAB de CV	Financial	13.24%
1_CEMEX_CPO	Cemex SAB de CV	Materials	4.72%
1_CADU_A	Corpovael SA de CV	Consumer	4.59%
1_BAFAR_B	Grupo Bafar SAB de CV	Consumer	4.09%
1_ALTERNA_B	Alterna Asesoria Intern	Financial	3.68%
1_HCITY_*	Hoteles City Express SA	Consumer	3.63%
1_AZTECA_CPO	TV Azteca SAB de CV	Communica	1.41%
		Total	93.38%

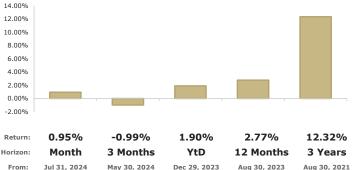
#### SECTOR BREAKDOWN<sup>1</sup>



#### **GROWTH OF HYPOTHETICAL** \$1,000.00 MXN<sup>2</sup>



## **CURRENT RETURNS AS OF** AUG 30, 2024; IN MXN, ABSOLUTE<sup>3</sup>



Consider the investment objectives, risks, charges and expenses of

### CALENDAR RETURNS; IN MXN, ABSOLUTE<sup>3</sup>

Share Class B	Jan	Feb	Mar	Apr	May	Jun	Jul	Aug	Sep	Oct	Nov	Dec	YEAR
2024	0.35%	2.70%	0.49%	-1.20%	1.31%	-2.95%	0.34%	0.95%					1.90%
2023	2.79%	0.98%	2.06%	-1.47%	3.54%	-0.37%	-0.83%	1.32%	-2.12%	-3.92%	-0.21%	6.20%	7.81%
2022	-2.24%	-1.09%	-0.54%	-3.74%	-0.69%	-0.25%	-0.50%	-4.15%	-1.55%	5.76%	6.46%	8.16%	4.87%
2021	-0.10%	5.44%	3.66%	4.46%	-0.39%	5.17%	0.24%	-0.94%	-0.14%	-0.62%	-3.40%	1.67%	15.65%

#### Call Center (CAT) +52 55-1103-6699 Before investing please:

From:

- Where to buy:
- Online Banking (e-Actinver)
- Online Broker (Bursanet)
- Actinver Brokerage Firm/Bank

For more information, please visit: https://www.actinver.com/fondos https://www.actinver.com/acticre

Actinver

the fund or annuity and its investment options. Contact Actinver for a free prospectus and, if available, summary prospectus containing this information. Read it carefully.

1. All data based on holdings as of Aug 30, 2024.
2. The chart reflects a hypothetical \$1,000 MXN investment (management and local taxes deducted, assumes reinvestment of dividends, coupons and/or capital gains calculated) calculated as of Aug 30, 2024.
3. Equity Funds' absolute returns in MXN (management and local taxes deducted according to the share class) as of Aug 30, 2024.
Investment return and principal value of an investment will fluctuate so that an investor's shares, when sold or redeem, may be worth more or less than the original cost.
Past performance and does not guarantee future results. Performance could be positive or negative.
The Funds are regulated by Comisión Nacional Bancaria y de Valores (CNBV), local regulator for investment funds.

Acostúmbrate a ganar más®

Asset

Management