ACTICOB

USD Fixed Income

FUND'S DESCRIPTION

April, 2024



USD Fixed Income Fund, Short-Term, Low-Moderate Risk Profile and a settlement date within 48 hrs.

WHY INVEST IN OUR FUND?



- 1. Fund's moderate strategy that invests in fixed-income ETFs and Debt Instruments denominated in USD.
- 2. The Fund is highly correlated to USD/MXN exchange rate movements.
- 3. The Fund investment objective seeks to hedge on a 1:1 basis the USD/MNX exchange rate after expenses.

Actinver Management Short-Term USD Dollar **KEY INFORMATION** (10,828.4 mp) **Share Class ID Price Vendor** 51_ACTICOB_B MX51AC0F00J5 **ISIN** Short-Term Term Rating AAA/3 HR Individual, Legal Entity, Non Investor Taxable Every business day Buy Sell Daily **Settlement Date** 48 hrs. AUM's (mp) 13,920.25

ACTINVER FUNDS

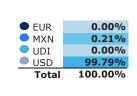




Current interest rate sensitivity Medium High

CURRENCY BREAKDOWN¹





TOP 10 HOLDINGS¹

ID Price Vendor	Issuer	Sector	Weight
D4SP_TBILH58_240516	TREASURY BILL	Government	15.37%
D4SP_TBILB79_240711	TREASURY BILL	Government	10.98%
D4SP_TBILE62_240611	TREASURY BILL	Government	6.13%
D4SP_TBILB24_240815	TREASURY BILL	Government	4.85%
1ISP_SHV_*	iShares Short Trea	Funds	4.66%
1ISP_IB01_N	iShares USD Treasu	Funds	2.71%
D4SP_TBILW17_241003	TREASURY BILL	Government	2.41%
1ISP_AFLT_N	Amundi Floating Ra	Funds	1.95%
D4SP_TBILJ59_250320	TREASURY BILL	Government	1.77%
D4SP_TBILS77_240718	TREASURY BILL	Government	1.22%
		Total	52.05%

Total 52.05%

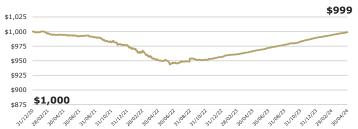
ASSET CLASS BREAKDOWN¹



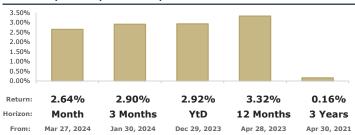
Corporate Debt	6.63%
Government Debt	50.69%
Liquid Assets	42.67%
Others	0.01%
 Total	100.00%

-"Liquid Assets" includes 1-day government repo and/or deposit accounts in MXN, USD and/or EUR.

GROWTH OF HYPOTHETICAL \$1,000.00 USD²



CURRENT RETURNS AS OF APR 30, 2024; IN USD, ANNUALIZED³



ALENDAR RETURNS: IN USD ANNUALIZED3

CALENDAR RETURNS, IN OSD, ANNOALIZED Min. 12M: 2.54%(Oct-2023); Max. 12M: 4.47%(Nov-2023)													
Share Class B	Jan	Feb	Mar	Apr	May	Jun	Jul	Aug	Sep	Oct	Nov	Dec	YEAR
2024	3.00%	2.84%	3.20%	2.64%									2.92%
2023	4.22%	1.72%	3.07%	3.33%	3.42%	3.72%	3.37%	3.13%	3.70%	2.54%	4.47%	3.79%	3.38%
2022	-8.67%	-5.06%	-9.18%	-7.90%	-0.40%	-5.88%	3.42%	5.98%	-2.52%	0.33%	2.61%	3.20%	-2.08%
2021	-1.27%	-2.88%	-2.74%	0.01%	-1.04%	-1.46%	1.30%	-3.84%	-5.95%	-3.33%	-4.61%	-1.30%	-2.27%

Actinver

Management

Acostúmbrate a ganar más® For more information, please visit: https://www.actinver.com/fondos https://www.actinver.com/acticob

Call Center (CAT) +52 55-1103-6699

Where to buy:

- Online Banking (e-Actinver)
- Online Broker (Bursanet) Actinver Brokerage Firm/Bank
- Before investing please:

Consider the investment objectives, risks, charges and expenses of the fund or annuity and its investment options. Contact Actinver for a free prospectus and, if available, summary prospectus containing this information. Read it carefully.

1. All data based on holdings as of Apr 30, 2024.
2. The chart reflects a hypothetical \$1,000 USD investment (management and local taxes deducted, assumes reinvestment of dividends, coupons and/or capital gains calculated.
3. Fixed Income Funds' annualized returns in USD (management and local taxes deducted according to the share class) as of Apr 30, 2024.
Investment return and principal value of an investment will fluctuate so that an investor's shares, when sold or redeem, may be worth more or less than the original cost.
Past performance and does not guarantee future results. Performance could be positive or negative.
The Funds are regulated by Comisión Nacional Bancaria y de Valores (CNBV), local regulator for investment funds. coupons and/or capital gains calculated) calculated as of Apr 30, 2024.