ACTI500

Global Equity

May, 2024

Actinver

KEY INFORMATION

Share Class

ISIN

Term

Buy

Sell

Rating

Investor

ID Price Vendor

Settlement Date

AUM's (mp)

Equity - S&P500 Indexed

В

N/A

Taxable Every business day

Daily

48 hrs.

6,194.78

52_ACTI500_B MX52AC0Z0090

Individual, Legal Entity, Non

Long-Term

Asset Management

(4,964.8 mp)

FUND'S DESCRIPTION



(\$)

Foreign Equity Fund which tracks the S&P 500 Index through listed ETFs.

WHY INVEST IN OUR FUND?

1. Passive Equity Fund which tracks the S&P 500 Index.

2. The Fund's strategy is executed through listed ETF's listed on the MSE and related to the S&P 500 Index.

3. This stock market index has been one of the top performers during the last 10 vears.

ACTINVER FUNDS

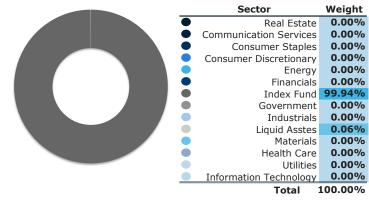
	THVER I ONDS													
Ռ֎ղ	LOCAL	EQUIT	1	GLOBAL EQUITY										
S.	LOCAL NEARSHORING			GLOBAL						TEMATIK				
	ACTIVAR ACTICRE	MAYA	ACTIED	ACT1500	ACTIRVT	ESFERA	ACTGLCS	OPORT1	JPMRVUS	TEMATIK	DIGITAL	ROBOTIK	ECOFUND SALUD	
	Active Management				💻 Active Management 📫									

TOP 10 HOLDINGS¹

ID Price Vendor	Issuer	Sector	Weight
1ISP_SPLG_*	SPDR Portfolio S&P 500	Funds	45.30%
1ISP_VOO_*	Vanguard S&P 500 ETF	Funds	26.16%
1ISP_USPX_*	Franklin U.S. Equity In	Funds	19.71%
1ISP_BBUS_*	JPMorgan BetaBuilders U	Funds	7.21%
1ISP_500U_N	Amundi S&P 500 UCITS ET	Funds	1.39%
1ISP_SPY_*	SPDR S&P 500 ETF Trust	Funds	0.16%

99.94% Total

SECTOR BREAKDOWN¹



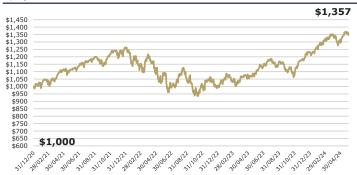
-"Liquid Assets" includes 1-day government repo and/or deposit accounts in MXN, USD and/or EUR.

Consider the investment objectives, risks, charges and expenses of

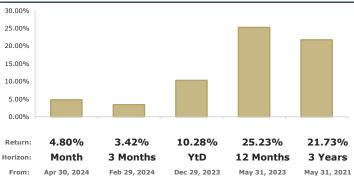
the fund or annuity and its investment options. Contact Actinver for a

free prospectus and, if available, summary prospectus containing this

GROWTH OF HYPOTHETICAL \$1,000.00 USD²



CURRENT RETURNS AS OF MAY 31, 2024; IN USD, ABSOLUTE³



CALENDAR RETURNS: IN USD. ABSOLUTE³

CALENDAR REPORTO/ IN COD/ ADOULD'E													
Share Class B	Jan	Feb	Mar	Apr	May	Jun	Jul	Aug	Sep	Oct	Nov	Dec	YEAR
2024	1.55%	5.01%	3.01%	-4.20%	4.80%								10.28%
2023	5.84%	-2.71%	3.31%	1.39%	0.27%	6.27%	3.05%	-1.74%	-4.95%	-2.35%	9.03%	4.29%	22.80%
2022	-5.48%	-3.10%	3.56%	-8.98%	-0.03%	-8.48%	9.00%	-4.19%	-9.41%	7.88%	5.11%	-5.77%	-20.15%
2021	-1.13%	2.43%	4.27%	5.07%	0.49%	2.14%	2.22%	2.78%	-4.85%	6.77%	-0.92%	4.22%	25.52%

Call Center (CAT) +52 55-1103-6699 Before investing please:

Where to buy:

- Online Banking (e-Actinver)
- Online Broker (Bursanet)
- Actinver Brokerage Firm/Bank

For more information, please visit: https://www.actinver.com/fondos https://www.actinver.com/acti500

Actinver

information. Read it carefully.

All data based on holdings as of May 31, 2024. The chart reflects a hypothetical \$1,000 USD investment (management and local taxes deducted, assumes reinvestment of dividends, coupons and/or capital gains calculated) calculated as of May 31, 2024. Equity Funds' absolute returns in USD (management and local taxes deducted according to the share class) as of May 31, 2024. Investment return and principal value of an investment will fluctuate so that an investor's shares, when sold or redeem, may be worth more or less than the original cost. ast performance and does not guarantee future results. Performance could be positive or negative.

Investment return and principal value of an investment will fluctuate so that an investor's shares, when sold or redeem, may be Past performance and does not guarantee future results. Performance could be positive or negative. The Funds are regulated by Comisión Nacional Bancaria y de Valores (CNBV), local regulator for investment funds.

Acostúmbrate a ganar más®

Asset

Management