# ACTI500

# **Global Equity**

# April, 2024



Foreign Equity Fund which tracks the S&P 500 Index through listed ETFs.

### WHY INVEST IN OUR FUND?

**FUND'S DESCRIPTION** 



- 1. Passive Equity Fund which tracks the S&P 500 Index.
- 2. The Fund's strategy is executed through listed ETF's listed on the MSE and related to the S&P 500 Index.
- 3. This stock market index has been one of the top performers during the last 10 years.

### Actinver Management Equity - S&P500 Indexed **KEY INFORMATION** (4,771.7 mp) **Share Class ID Price Vendor** 52\_ACTI500\_B MX52AC0Z0090 **ISIN** Long-Term Term Rating N/A Individual, Legal Entity, Non Investor Taxable Every business day Buy Sell Daily **Settlement Date** 48 hrs. 5,968.49 AUM's (mp)

### **ACTINVER FUNDS**

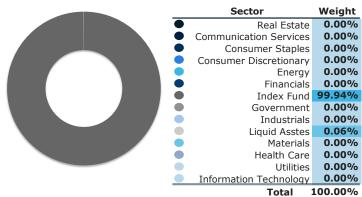
**LOCAL EQUITY GLOBAL EQUITY** NEARSHORING LOCAL **GLOBAL** ACTIVAR ACTICRE MAYA **ACTIED** ACTIRVT ESFERA ACTGLCS OPORT1 TEMATIK DIGITAL ROBOTIK ECOFUND SALUD Active Management

### TOP 10 HOLDINGS<sup>1</sup>

#### **ID Price Vendor Issuer** Sector Weight SPDR Portfolio S&P 500 ... 45.34% 1ISP\_SPLG\_\* Funds 1ISP\_VOO\_\* Vanguard S&P 500 ETF Funds 26.09% 1ISP USPX \* Franklin U.S. Equity In... **Funds** 20.93% 1ISP BBUS \* 5.67% JPMorgan BetaBuilders U... Funds 1ISP\_500U\_N Amundi S&P 500 UCITS ET... 1.42% **Funds** 1ISP\_SPY\_\* SPDR S&P 500 ETF Trust 0.48% **Funds**

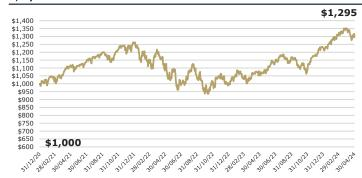
99.94% Total

## SECTOR BREAKDOWN<sup>1</sup>

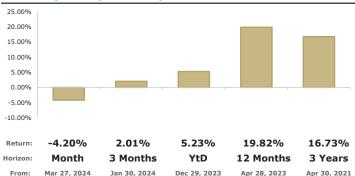


-"Liquid Assets" includes 1-day government repo and/or deposit accounts in MXN, USD and/or EUR.

# **GROWTH OF HYPOTHETICAL** \$1,000.00 USD<sup>2</sup>



# **CURRENT RETURNS AS OF** APR 30, 2024; IN USD, ABSOLUTE<sup>3</sup>



## CALENDAR RETURNS; IN USD, ABSOLUTE<sup>3</sup>

Share Class B	Jan	Feb	Mar	Apr	May	Jun	Jul	Aug	Sep	Oct	Nov	Dec	YEAR
2024	1.55%	5.01%	3.01%	-4.20%									5.23%
2023	5.84%	-2.71%	3.31%	1.39%	0.27%	6.27%	3.05%	-1.74%	-4.95%	-2.35%	9.03%	4.29%	22.80%
2022	-5.48%	-3.10%	3.56%	-8.98%	-0.03%	-8.48%	9.00%	-4.19%	-9.41%	7.88%	5.11%	-5.77%	-20.15%
2021	-1.13%	2.43%	4.27%	5.07%	0.49%	2.14%	2.22%	2.78%	-4.85%	6.77%	-0.92%	4.22%	25.52%

# **Actinver**

Asset Management

Acostúmbrate a ganar más® For more information, please visit: https://www.actinver.com/fondos https://www.actinver.com/acti500

### Call Center (CAT) +52 55-1103-6699

Where to buy:

- Online Banking (e-Actinver)
- Online Broker (Bursanet) • Actinver Brokerage Firm/Bank
- Before investing please:

Consider the investment objectives, risks, charges and expenses of the fund or annuity and its investment options. Contact Actinver for a free prospectus and, if available, summary prospectus containing this information. Read it carefully.

All data based on holdings as of Apr 30, 2024.
The chart reflects a hypothetical \$1,000 USD investment (management and local taxes deducted, assumes reinvestment of dividends, coupons and/or capital gains calculated) calculated as of Apr 30, 2024.
Equity Funds' absolute returns in USD (management and local taxes deducted according to the share class) as of Apr 30, 2024.
Investment return and principal value of an investment will fluctuate so that an investor's shares, when sold or redeem, may be worth more or less than the original cost.

The conformation and does not supractive future results. Performance could be positive or negative.

Investment return and principal value of an investment will fluctuate so that an investor's shares, when sold or redeem, may be Past performance and does not guarantee future results. Performance could be positive or negative. The Funds are regulated by Comisión Nacional Bancaria y de Valores (CNBV), local regulator for investment funds.