ACTGLCS

Global Equity

FUND'S DESCRIPTION

April, 2024



(\$)

Global Equity Fund focused on a stock portfolio of leading companies with high growth perspectives.

The fund is co-advised by Credit Suisse (in brief by UBS).

WHY INVEST IN OUR FUND?

- 1. Attractive investment opportunity in volatile environments, seeking to take advantage of stock selection based on fundamental analysis.
- 2. Portfolio composition concentrated on aproximately 20-30 companies with high growth perspectives.
- 3. Investment strategy based on stock selection of leading companies with high barriers of entry and market share within its particular sector.

Asset Actinver Management **Global Equity KEY INFORMATION** (195.7 mp) **Share Class ID Price Vendor** 52_ACTGLCS_B MX52AC0E0038 **ISIN** Long-Term Term Rating N/A Individual, Legal Entity, Non Investor Taxable Every business day Buy Sell Daily **Settlement Date** 48 hrs. 204.60 AUM's (mp)

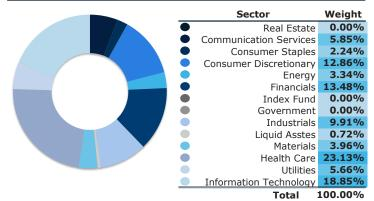
ACTINVER FUNDS

) ሐ	LOCAL EQUITY				GLOBAL EQUITY										
27		LOCAL NEARSHORING			GLOBAL					TEMATIK					
	ACTIVAR	ACTICRE	MAYA	ACTIED	ACTI500	ACTIRVT	ESFERA	ACTGLCS	OPORT1	TEMATIK	DIGITAL	ROBOTIK ECOFUND	SALUD		
Active Management					- Active Management +										

TOP 10 HOLDINGS¹

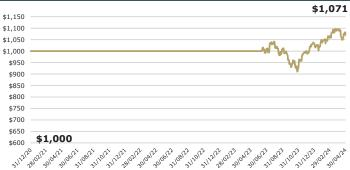
ID Price Vendor Issuer Sector Weight 1ASP AMZN * Consumer ... 6.28% Amazon.com Inc 1ASP_TCEHY_N Tencent Holdings Ltd Communica... 5.85% 1ASP NEE * NextEra Energy Inc Utilities 5.66% 1ASP_JPM_* JPMorgan Chase & Co 5.43% Financial... 1ASP_ROG_N Roche Holding AG Health Ca... 5.00% 1ASP_PFE_* 1ASP_DE_* Pfizer Inc Health Ca... 4.94% 4.29% Deere & Co Industria... 1ASP_TSM_N TSMC Informati... 4.28% 1ASP_CRM * salesforce.com Inc 3.99% Informati... 1ASP_SNY_N Sanofi Health Ca... 3.80% Total 49.52%

SECTOR BREAKDOWN¹

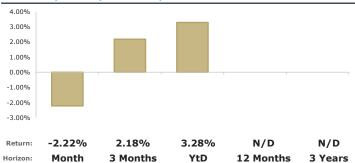


-"Liquid Assets" includes 1-day government repo and/or deposit accounts in MXN, USD and/or EUR.

GROWTH OF HYPOTHETICAL \$1,000.00 USD²



CURRENT RETURNS AS OF APR 30, 2024; IN USD, ABSOLUTE³



Jun 12, 2023

CALENDAR RETURNS: IN USD, ABSOLUTE³

Share Class B	Jan	Feb	Mar	Apr	May	Jun	Jul	Aug	Sep	Oct	Nov	Dec	YEAR
2024	0.03%	2.13%	3.39%	-2.22%									3.28%
2023							3.01%	-3.39%	-5.92%	-2.17%	7.77%	3.95%	3.66%
2022													
2021													

Actinver

Asset Management

Acostúmbrate a ganar más® For more information, please visit. https://www.actinver.com/fondos https://actinver.com/actglcs

Call Center (CAT) +52 55-1103-6699

From:

Mar 27, 2024

Where to buy:

- Online Banking (e-Actinver)
- Online Broker (Bursanet) • Actinver Brokerage Firm/Bank
- Before investing please:

Jan 30, 2024

Consider the investment objectives, risks, charges and expenses of the fund or annuity and its investment options. Contact Actinver for a free prospectus and, if available, summary prospectus containing this information. Read it carefully.

Apr 28, 2023

Apr 30, 2021

All data based on holdings as of Apr 30, 2024.
The chart reflects a hypothetical \$1,000 USD investment (management and local taxes deducted, assumes reinvestment of dividends, coupons and/or capital gains calculated) calculated as of Apr 30, 2024.
Equity Funds' absolute returns in USD (management and local taxes deducted according to the share class) as of Apr 30, 2024.
Equity Funds' absolute returns in USD (management and local taxes deducted according to the share class) as of Apr 30, 2024.
Equity Funds' absolute returns in USD (management and local taxes deducted according to the share class) as of Apr 30, 2024.
Equity Funds' absolute returns in USD (management and local taxes deducted) as of Apr 30, 2024.
Equity Funds' absolute returns in USD (management and local taxes deducted) as of Apr 30, 2024.
Equity Funds' as of Apr 30, 2024.
Equity

Investment return and principal value of an investment will fluctuate so that an investor's shares, when sold or redeem, may be Past performance and does not guarantee future results. Performance could be positive or negative. The Funds are regulated by Comisión Nacional Bancaria y de Valores (CNBV), local regulator for investment funds.